

ICD-10-CM Expert for Physicians

The complete official code set

Codes valid from October 1, 2022 through September 30, 2023



optumcoding.com

Contents

Preface	iii
	Official Preface iii
Characterist	ics of ICD-10-CM iii
	D-10-CM Expert for Physicians 2023 v
Introduction	V
What's New	for 2023 v
	Гable v
	Correct Codingv
	IO-CM Guidelines for Coding and Reporting v
	V
	Diseases and Injuries v
	m Tablev
	Drugs and Chemicalsv
	Causes Index vi
	otations vi
	of Diseases vii
	d Code Descriptions vii
	Notations vii
	Notationsvii
•	60 Notations viii
	viii
	rsix
	esix
•	el Notations x
	x
illustrations	x
	or 2023 xi
()tticial lind:	
	atesxi
	Jpdatesxii
Proprietary l	Jpdatesxiii
Proprietary l	
Proprietary Conversion Ta	Jpdatesxiii able of ICD-10-CM Codesxv
Proprietary Conversion Ta	Jpdatesxiii
Proprietary Conversion Ta	orrect Codingxvii
Proprietary Conversion Ta 10 Steps to Co ICD-10-CM Of	orrect Codingxvii
Proprietary Conversion Ta 10 Steps to Co ICD-10-CM Of	orrect Codingxvii
Proprietary Conversion Ta 10 Steps to Co ICD-10-CM Of	orrect Codingxvii
Proprietary Conversion Ta 10 Steps to Co ICD-10-CM Off and Reporting	orrect Coding
Proprietary Conversion Ta 10 Steps to Co ICD-10-CM Off and Reporting	orrect Codingxvii
Proprietary Conversion Ta 10 Steps to Co ICD-10-CM Off and Reporting ICD-10-CM Inc	orrect Coding
Proprietary Conversion Ta 10 Steps to Co ICD-10-CM Off and Reporting ICD-10-CM Inc	orrect Coding
Proprietary U Conversion Ta 10 Steps to Co ICD-10-CM Off and Reporting ICD-10-CM Inc ICD-10-CM Ne	orrect Coding
Proprietary U Conversion Ta 10 Steps to Co ICD-10-CM Off and Reporting ICD-10-CM Inc ICD-10-CM Ne	orrect Coding
Proprietary U Conversion Ta 10 Steps to Co ICD-10-CM Off and Reporting ICD-10-CM Inc ICD-10-CM Ne ICD-10-CM Ta	orrect Coding
Proprietary U Conversion Ta 10 Steps to Co ICD-10-CM Off and Reporting ICD-10-CM Inc ICD-10-CM Ne ICD-10-CM Ta	orrect Coding
Proprietary U Conversion Ta 10 Steps to Co ICD-10-CM Off and Reporting ICD-10-CM Inc ICD-10-CM Ta ICD-10-CM Inc	Jpdates
Proprietary U Conversion Ta 10 Steps to Co ICD-10-CM Off and Reporting ICD-10-CM Inc ICD-10-CM Ta ICD-10-CM Inc ICD-10-CM Inc ICD-10-CM Inc	Jpdates
Proprietary U Conversion Ta 10 Steps to Co ICD-10-CM Off and Reporting ICD-10-CM Inc ICD-10-CM Ta ICD-10-CM Inc	Jpdates
Proprietary U Conversion Ta 10 Steps to Co ICD-10-CM Off and Reporting ICD-10-CM Inc ICD-10-CM Ta ICD-10-CM Inc ICD-10-CM Ta Chapter 1.	Jpdates
Proprietary U Conversion Ta 10 Steps to Co ICD-10-CM Off and Reporting ICD-10-CM Inc ICD-10-CM Ta ICD-10-CM Inc ICD-10-CM Inc ICD-10-CM Inc	Jpdates
Proprietary U Conversion Ta 10 Steps to Co ICD-10-CM Off and Reporting ICD-10-CM Inc ICD-10-CM Ta ICD-10-CM Inc ICD-10-CM Ta Chapter 1.	Jpdates
Proprietary U Conversion Ta 10 Steps to Co ICD-10-CM Off and Reporting ICD-10-CM Inc ICD-10-CM Ta ICD-10-CM Ta Chapter 1. Chapter 2.	Jpdates
Proprietary U Conversion Ta 10 Steps to Co ICD-10-CM Off and Reporting ICD-10-CM Inc ICD-10-CM Ta ICD-10-CM Ta Chapter 1. Chapter 2.	Jpdates
Proprietary U Conversion Ta 10 Steps to Co ICD-10-CM Off and Reporting ICD-10-CM Inc ICD-10-CM Ta ICD-10-CM Ta Chapter 1. Chapter 2.	Jpdates
Proprietary U Conversion Ta 10 Steps to Co ICD-10-CM Off and Reporting ICD-10-CM Inc ICD-10-CM Ta ICD-10-CM Ta Chapter 1. Chapter 2. Chapter 3.	Jpdates
Proprietary U Conversion Ta 10 Steps to Co ICD-10-CM Off and Reporting ICD-10-CM Inc ICD-10-CM Ta ICD-10-CM Ta Chapter 1. Chapter 2. Chapter 3.	Jpdates

	Chapter 6.	Diseases of the Nervous System (GØØ-G99)571
	Chapter 7.	Diseases of the Eye and Adnexa (HØØ-H59)595
	Chapter 8.	Diseases of the Ear and Mastoid Process (H6Ø-H95)631
	Chapter 9.	Diseases of the Circulatory System (IØØ-199)643
	Chapter 10.	Diseases of the Respiratory System (JØØ-J99)689
	Chapter 11.	Diseases of the Digestive System (KØØ-K95)707
		, ,
	Chapter 12.	Diseases of the Skin and Subcutaneous Tissue (LØØ-L99)733
	Chapter 13.	Diseases of the Musculoskeletal System and Connective Tissue (MØØ-M99)755
	Chapter 14.	Diseases of the Genitourinary System (NØØ-N99)843
	Chapter 15.	Pregnancy, Childbirth, and the Puerperium (000-09A)863
	Chapter 16.	Certain Conditions Originating in the Perinatal Period (PØØ-P96)903
	Chapter 17.	Congenital Malformations, Deformations and Chromosomal Abnormalities (QØØ-Q99)917
	Chapter 18.	Symptoms, Signs and Abnormal Clinical and Laboratory Findings (RØØ-R99)937
	Chapter 19.	Injury, Poisoning and Certain Other Consequences of External Causes (S00-T88)959
₹	Chapter 20.	*
	Chapter 21.	Factors Influencing Health Status and Contact With Health Services (ZØØ-Z99)
	Chapter 22.	
Αp	pendixes	Appendixes–1
•	•	Valid 3-character ICD-10-CM CodesAppendixes-1
	Appendix B:	Pharmacology List 2023Appendixes-3
	Appendix C:	Z Codes for Long-Term Drug Use
		with Associated DrugsAppendixes–23
		Z Codes Only as Principal/ First-Listed Diagnosis Appendixes–27
	Appendix E:	Centers for Medicare & Medicaid Services Hierarchical Condition
		Categories (CMS-HCC)Appendixes–29
	Appendix F:	Centers for Medicare & Medicaid Services Quality Payment Program Appendixes–31
Illu	strations	Illustrations-1
		Diseases of the Blood and Blood-forming Organs and
		Certain Disorders Involving the Immune
		Mechanism (D50–D89)Illustrations–1
		Red Blood Cells Illustrations–1
		White Blood Cell Illustrations–1
		Platelet Illustrations 2
		Coagulation Illustrations–2 Spleen Anatomical Location and
		External Structures Illustrations—3
		Spleen Interior Structures Illustrations–3
		Endocrine, Nutritional and Metabolic
		Diseases (EØØ–E89) Illustrations–4
		Endocrine System Illustrations–4
		Thyroid Illustrations 5
		Thyroid and Parathyroid Glands Illustrations–5 Pancreas Illustrations–6
		1 a11C1Cu3 IIIu3t1at10II3-0

ICD-10-CM 2023

	Anatomy of the Adrenal Gland Illustrations-6	Paranasal Sinuses	Illustrations-27
	Structure of an Ovary Illustrations–7	Lung Segments	Illustrations-28
	Testis and Associated Structures Illustrations-7	Alveoli	
	Thymus Illustrations–8	Chapter 11. Diseases of the Digestive System	
Chapter 6.	Diseases of the Nervous System	(KØØ–K95)	Illustrations-29
	(GØØ–G99)Illustrations–9	Digestive System	Illustrations-29
	Brain Illustrations-9	Omentum and Mesentery	Illustrations-30
	Cranial Nerves Illustrations–9	Peritoneum and Retroperitoneur	n Illustrations-30
	Peripheral Nervous System Illustrations-10	Chapter 12. Diseases of the Skin and Subcutane	eous
	Spinal Cord and Spinal Nerves Illustrations–11	Tissue (LØØ–L99)	Illustrations–3´
	Nerve Cell Illustrations–12	Nail Anatomy	Illustrations-3
Chapter 7.	Diseases of the Eye and Adnexa	Skin and Subcutaneous Tissue	Illustrations-31
	(HØØ–H59) Illustrations–13	Chapter 13. Diseases of the Musculoskeletal Sys	
	Eye Illustrations–13	and Connective Tissue (MØØ–M99)	Illustrations-32
	Posterior Pole of Globe/Flow of	Bones and Joints	Illustrations-32
	Aqueous Humor Illustrations–13	Shoulder Anterior View	Illustrations-33
	Lacrimal SystemIllustrations-14	Shoulder Posterior View	
	Eye MusculatureIllustrations-14	Elbow Anterior View	Illustrations-33
	Eyelid StructuresIllustrations-14	Elbow Posterior View	Illustrations-33
Chapter 8.	Diseases of the Ear and Mastoid	Hand	Illustrations-33
	Process (H6Ø–H95) Illustrations–15	Hip Anterior View	Illustrations–34
	Ear AnatomyIllustrations-15	Hip Posterior View	Illustrations – 34
Chapter 9.	Diseases of the Circulatory	Knee Anterior View	Illustrations-34
	System (IØØ–I99)Illustrations–16	Knee Posterior View	Illustrations-34
	Anatomy of the Heart Illustrations–16	Foot	Illustrations-34
	Heart Cross Section Illustrations–16	Muscles	Illustrations-35
	Heart Valves Illustrations-17	Chapter 14. Diseases of the Genitourinary	
	Heart Conduction System Illustrations-17	System (NØØ–N99)	
	Coronary ArteriesIllustrations 18	Urinary System	Illustrations–36
	Arteries Illustrations–19	Male Genitourinary System	Illustrations–37
	Veins Illustrations-20	Female Internal Genitalia	Illustrations–37
	Internal Carotid and Vertebral	Female Genitourinary Tract Later	al
	Arteries and BranchesIllustrations-21	View	Illustrations–37
	External Carotid Artery and	Chapter 15. Pregnancy, Childbirth and the	
	Branchesllustrations-21	Puerperium (OØØ–O9A)	Illustrations–38
	Branches of Abdominal Aorta Illustrations 22	Term Pregnancy – Single	
	Portal Venous Circulation Illustrations–22	Gestation	Illustrations–38
	Lymphatic System Illustrations –23	Twin Gestation–Dichorionic–	
	Axillary Lymph NodesIllustrations-24	Diamniotic (DI-DI)	Illustrations–38
	Lymphatic System of Head	Twin Gestation–Monochorionic–	
	and Neck Illustrations-24	Diamniotic (MO-DI)	Illustrations–39
	Lymphatic Capillaries	Twin Gestation–Monochorionic–	
	Lymphatic Drainage Illustrations–25	Monoamniotic (MO-MO)	
Chapter 10.	. Diseases of the Respiratory	Chapter 19. Injury, Poisoning and Certain Other	ſ
	System (JØØ–J99)Illustrations–26	Consequences of External Causes	
	Respiratory System Illustrations–26	(SØØ-T88)	
	Upper Respiratory System Illustrations–27	Types of Fractures	
	Lower Respiratory System Illustrations–27	Salter-Harris Fracture Types	Illustrations–40
		I	

ii ICD-10-CM 2023

Code Also

A "code also" note alerts the coder that more than one code may be required to fully describe the condition. The sequencing depends on the circumstances of the encounter. Factors that may determine sequencing include severity and reason for the encounter.

Revised Text

The revised text ▶ ◀ "bow ties" alert the user to changes in official notations for the current year. Revised text may include the following:

- · A change in a current parenthetical description
- A change in the code(s) associated with a current parenthetical note
- A change in how a current parenthetical note is classified (e.g., an Excludes 1 note that changed to an Excludes 2 note)
- Addition of a new parenthetical note(s) to a code

Deleted Text

Strikethrough on official notations indicate a deletion from the classification for the current year.

Optum360 Notations

AHA Coding Clinic Citations

Coding Clinics are official American Hospital Association (AHA) publications that provide coding advice specific to ICD-10-CM and ICD-10-PCS.

Coding Clinic citations included in this manual are current up to the second quarter of 2021.

These citations identify the year, quarter, and page number of one or more *Coding Clinic* publications that may have coding advice relevant to a particular code or group of codes. With the most current citation listed first, these notations are preceded by the symbol **AHA**: and appear in purple type.

I15.1 Hypertension secondary to other renal disorders AHA: 2016, 3Q, 22

Definitions

Definitions explain a specific term, condition, or disease process in layman's terms. These notations are preceded by the symbol **DEF**: and appear in purple type.

M51.4 Schmorl's nodes

DEF: Irregular bone defect in the margin of the vertebral body that causes herniation into the end plate of the vertebral body.

Coding Tips

The tips in the tabular list offer coding advice that is not readily available within the ICD-10-CM classification. It may relate official coding guidelines, indexing nuances, or advice from AHA's Coding Clinic for ICD-10-CM/PCS. These notations are preceded by the symbol TIP: and appear in brown type.

B97.2 Coronavirus as the cause of diseases classified elsewhere

TIP: Do not report a code from this subcategory for COVID-19, refer to U07.1.

Icons

Note: The following icons are placed to the left of the code.

New Code

Codes that have been added to the classification effective October 1, 2022.

New Code – Mid-year

Codes that have been added to the classification effective April 1, 2022.

New for 2023

Revised Code

Codes that have had a change to their description or validity effective October 1, 2022. For additional information on codes with validity changes, see the "What's New" section.

▲ Revised Code – Mid-year

Codes that have had a change to their description or validity effective April 1, 2022.

New for 2023

Additional Characters Required

- This symbol indicates that the code requires a 4th character.
- This symbol indicates that the code requires a 5th character.
- This symbol indicates that the code requires a 6th character.
- This symbol indicates that the code requires a 7th character.



Placeholder Alert

This symbol indicates that the code requires a 7th character following the placeholder "X". Codes with fewer than six characters that require a 7th character must contain placeholder "X" to fill in the empty character(s).

▼ T16.1 Foreign body in right ear

This manual provides the most current information that was available at the time of publication. Except where otherwise noted, the icons and/or color bars reflect edits provided in the Integrated Outpatient Code Editor (IOCE) quarterly files utilized under the outpatient prospective payment system (OPPS). Because the October 2021 quarterly files were not available at the time this book was printed, the edits in this manual are based on the July 2021 quarterly files.

The following is a list of IOCE edits specifically identified in this manual:

- Age
- Sex
- Manifestation
- · Unacceptable principal diagnosis

Note: The following icons are placed at the end of the code description.

viii ICD-10-CM 2023

Age Edits

Newborn Age: 0

These diagnoses are intended for newborns and neonates and the patient's age must be 0 years.

N47.Ø Adherent prepuce, newborn

N♂

Pediatric Age: 0-17

These diagnoses are intended for children and the patient's age must be between 0 and 17 years.

L21.1 Seborrheic infantile dermatitis

Р

ΜQ

Q

ESR

Maternity Age: 9-64

These diagnoses are intended for childbearing patients between the age of 9 and 64 years.

002.9 Abnormal product of conception, unspecified

QPP Condition

Rx-HCC Condition

(prescription drug) benefit.

Commercial HCC Condition

ESRD HCC Condition

This icon identifies conditions recognized as a quality measure for claims-based reporting under CMS's Merit-based Incentive Payment System (MIPS) Claims Single Source v5.0.

This icon identifies conditions that are included in the

Rx-HCC risk adjustment model, which covers the Part D

This icon identifies conditions that are included in the End Stage Renal Disease (ESRD) HCC risk adjustment model.

This icon identifies conditions that are included in the commercial HHS-HCC risk adjustment model.

G44.52 New daily persistent headache (NDPH)

Q

Adult Age: 15-124

These diagnoses are intended for patients between the age of 15 and 124 years.

QA Age-related physical debility Frailty Old age Senescence Senile asthenia Senile debility **EXCLUDES 1** age-related cognitive decline (R41.81) sarcopenia (M62.84)

senile psychosis (FØ3)

senility NOS (R41.81)

Sex Edits

Male diagnosis only

ď Q98.Ø Klinefelter syndrome karyotype 47, XXY

Female diagnosis only

N35.12 Postinfective urethral stricture, not elsewhere classified, female

Unacceptable Principal Diagnosis

This symbol identifies codes that should not be assigned as the first-listed code for outpatient admissions. Codes with an unacceptable principal diagnosis edit are considered supplementary (describing circumstances that influence an individual's health status or an additional code), identifying conditions that are not specific manifestations but may be due to an underlying cause

T48.5X5 Adverse effect of other anti-common-cold drugs

Z-code as First-Listed Diagnosis

Identify Z codes that generally are for use as a first-listed diagnosis only but may be used as an additional diagnosis if the patient has more than one encounter on the same day or there is more than one reason for the encounter.

The instructions for Z code use contained in the ICD-10-CM official coding guidelines identify those Z codes that can be used only as a PDx. All other Z codes may either be SDx or PDx, depending upon circumstances of the encounter, by meeting the definition of first-listed or principal diagnosis, and by following any specific Z code guidelines in section I.C.21 a-c. The responsibility of those assigning the Z codes as PDx is to make sure the circumstances of the encounter meet the definition of first-listed or principal diagnosis, follow all coding instructions, and follow the Z code specific guidelines. Optum360 does not include any SDx edit since there is no official source for it and the Z code use is determined by circumstances of the encounter.

Note: Please note that the symbols indicating the Z code "principal" or first-listed only" designation and the Z codes that may be principal or first-listed diagnoses included in the official coding guidelines [section I.C.21.c.16] are consistent with reporting guidelines for health care encounters excluding acute care inpatient admissions. These Z code edits are often in conflict with the inpatient prospective payment system (IPPS) edits. For example, code Z34.90 Encounter for supervision of normal pregnancy, unspecified, unspecified trimester, may be an appropriate primary reason for an outpatient encounter. However, supervision for a normal pregnancy is not an acceptable principal diagnosis or reason for an inpatient admission and will have an unacceptable principal diagnosis edit under the inpatient prospective payment system (IPPS).

Z51.12 Encounter for antineoplastic immunotherapy

PDx

CMS-HCC Condition

This icon identifies conditions that are considered a CMS-HCC (hierarchical condition category) diagnosis.

The HCC codes represented in this manual have been updated to reflect the 2022 Initial ICD-10-CM Mappings for CMS-HCC Model v24. Midyear final mappings were not available at the time this publication went to print; refer to the following CMS website for final mappings: https://www.cms.gov/Medicare/Health-Plans/ MedicareAdvtgSpecRateStats/Risk-Adjustors.html.

Failure of sterile precautions during kidney dialysis and other perfusion

Color Bars

Manifestation Code

Codes defined as manifestation codes appear in italic type, with a blue color bar over the code description. A manifestation cannot be reported as a first-listed code; it is sequenced as a secondary diagnosis with the underlying disease code listed first.

Other specified degenerative disorders of nervous system in diseases classified elsewhere

Degenerative encephalopathy in diseases classified elsewhere

ICD-10-CM 2023

ix

New for 2023

New for 2023

New for 2023

10 Steps to Correct Coding

Follow the 10 steps below to correctly code encounters for health care services.

Step 1: Identify the reason for the visit or encounter (i.e., a sign, symptom, diagnosis and/or condition).

The medical record documentation should accurately reflect the patient's condition, using terminology that includes specific diagnoses and symptoms or clearly states the reasons for the encounter.

Choosing the main term that best describes the reason chiefly responsible for the service provided is the most important step in coding. If symptoms are present and documented but a definitive diagnosis has not yet been determined, code the symptoms. For outpatient cases, do not code conditions that are referred to as "rule out," "suspected," "probable," or "questionable." Diagnoses often are not established at the time of the initial encounter/visit and may require two or more visits to be established. Code only what is documented in the available outpatient records and only to the highest degree of certainty known at the time of the patient's visit. For inpatient medical records, uncertain diagnoses may be reported if documented at the time of discharge.

Step 2: After selecting the reason for the encounter, consult the alphabetic index.

The most critical rule is to begin code selection in the alphabetic index. Never turn first to the tabular list. The index provides cross-references, essential and nonessential modifiers, and other instructional notations that may not be found in the tabular list.

Step 3: Locate the main term entry.

The alphabetic index lists conditions, which may be expressed as nouns or eponyms, with critical use of adjectives. Some conditions known by several names have multiple main entries. Reasons for encounters may be located under general terms such as admission, encounter, and examination. Other general terms such as history, status (post), or presence (of) can be used to locate other factors influencing health.

Step 4: Scan subterm entries.

Scan the subterm entries, as appropriate, being sure to review continued lines and additional subterms that may appear in the next column or on the next page. Shaded vertical guidelines in the index indicate the indentation level for each subterm in relation to the main terms.

Step 5: Pay close attention to index instructions.

- Parentheses () enclose nonessential modifiers, terms that are supplementary words or explanatory information that may or may not appear in the diagnostic statement and do not affect code selection.
- Brackets [] enclose manifestation codes that can be used only as secondary codes to the underlying condition code immediately preceding it. If used, manifestation codes must be reported with the appropriate etiology codes.
- Default codes are listed next to the main term and represent the condition most commonly associated with the main term or the unspecified code for the main term.
- "See" cross-references, identified by italicized type and "code by" cross-references indicate that another term must be referenced to locate the correct code.
- "See also" cross-references, identified by italicized type, provide alternative terms that may be useful to look up but are not mandatory.
- "Omit code" cross-references identify instances when a code is not applicable depending on the condition being coded.
- "With" subterms are listed out of alphabetic order and identify a presumed causal relationship between the two conditions they link.
- "Due to" subterms identify a relationship between the two conditions they link.

- "NEC," abbreviation for "not elsewhere classified," follows some main terms or subterms and indicates that there is no specific code for the condition even though the medical documentation may be very specific.
- "NOS," abbreviation for "not otherwise specified," follows some main terms or subterms and is the equivalent of unspecified; NOS signifies that the information in the medical record is insufficient for assigning a more specific code.
- Following references help coders locate alphanumeric codes that are out of sequence in the tabular section.
- Check-additional-character symbols flag codes that require additional characters to make the code valid; the characters available to complete the code should be verified in the tabular section.

Step 6: Choose a potential code and locate it in the tabular list.

To prevent coding errors, always use both the alphabetic index (to identify a code) and the tabular list (to verify a code), as the index does not include the important instructional notes found in the tabular list. An added benefit of using the tabular list, which groups like things together, is that while looking at one code in the list, a coder might see a more specific one that would have been missed had the coder relied solely on the alphabetic index. Additionally, many of the codes require a fourth, fifth, sixth, or seventh character to be valid, and many of these characters can be found only in the tabular list.

Step 7: Read all instructional material in the tabular section.

The coder must follow any Includes, Excludes 1 and Excludes 2 notes, and other instructional notes, such as "Code first" and "Use additional code," listed in the tabular list for the chapter, category, subcategory, and subclassification levels of code selection that direct the coder to use a different or additional code. Any codes in the tabular range AØØ.Ø-through T88.9- may be used to identify the diagnostic reason for the encounter. The tabular list encompasses many codes describing disease and injury classifications (e.g., infectious and parasitic diseases, neoplasms, symptoms, nervous and circulatory system etc.).

Codes that describe symptoms and signs, as opposed to definitive diagnoses, should be reported when an established diagnosis has not been made (confirmed) by the physician. Chapter 18 of the ICD-10-CM code book, "Symptoms, Signs, and Abnormal Clinical and Laboratory Findings, Not Elsewhere Classified" (codes RØØ.—R99), contains many, but not all, codes for symptoms.

ICD-10-CM classifies encounters with health care providers for circumstances other than a disease or injury in chapter 21, "Factors Influencing Health Status and Contact with Health Services" (codes ZØØ–Z99). Circumstances other than a disease or injury often are recorded as chiefly responsible for the encounter.

A code is invalid if it does not include the full number of characters (greatest level of specificity) required. Codes in ICD-10-CM can contain from three to seven alphanumeric characters. A three-character code is to be used only if the category is not further subdivided into four-, five-, six-, or seven-character codes. Placeholder character X is used as part of an alphanumeric code to allow for future expansion and as a placeholder for empty characters in a code that requires a seventh character but has no fourth, fifth, or sixth character. Note that certain categories require seventh characters that apply to all codes in that category. Always check the category level for applicable seventh characters for that category.

Step 8: Consult the official ICD-10-CM conventions and quidelines.

The ICD-10-CM Official Guidelines for Coding and Reporting govern the use of certain codes. These guidelines provide both general and chapter-specific coding guidance.

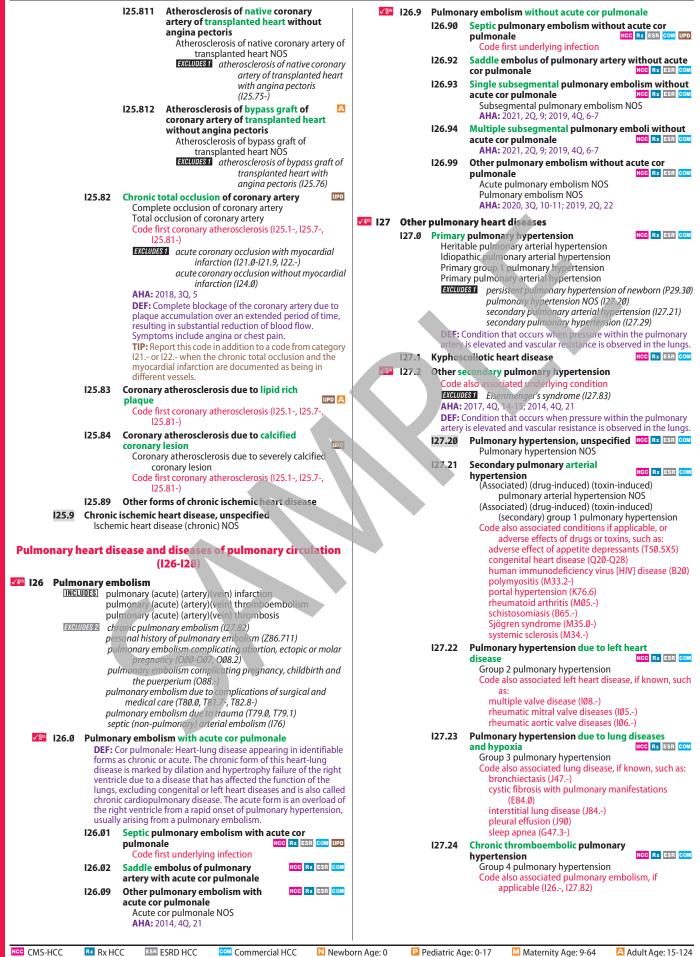
ICD-10-CM 2023 xvii

Adhesions, adhesive — continued	Adiposis — see also Obesity	Admission — continued
mesenteric — see Adhesions, peritoneum	cerebralis E23.6 dolorosa E88.2	adjustment — continued neuropacemaker (brain) (peripheral nerve) (spinal
nasal (septum) (to turbinates) J34.89 ocular muscle — <i>see</i> Strabismus, mechanical	Adiposity — see also Obesity	cord) Z46.2
omentum — see Adhesions, peritoneum	heart — see Degeneration, myocardial	implanted Z45.42
ovary N73.6	localized E65	orthodontic device Z46.4
congenital (to cecum, kidney or omentum) Q50.39 paraovarian N73.6	Adiposogenital dystrophy E23.6 Adjustment	orthopedic (brace) (cast) (device) (shoes) Z46.89 pacemaker (cardiac resynchronization therapy (CRT-
pelvic (peritoneal)	disorder — see Disorder, adjustment	P))
female N73.6	implanted device — see Encounter (for), adjustment	cardiac Z45.018
postprocedural N99.4 male — <i>see</i> Adhesions, peritoneum	(of)	pulse generator Z45.010 nervous system Z46.2
postpartal (old) N73.6	prosthesis, external — see Fitting reaction — see Disorder, adjustment	implanted Z45.42
tuberculous A18.17	Administration of tPA (rtPA) in a different facility within	portacath (port-a-cath) Z45.2
penis to scrotum (congenital) Q55.8	the last 24 hours prior to admission to current facil-	prosthesis Z44.9 arm — see Admission, adjustment, artificial, arm
periappendiceal — <i>see also</i> Adhesions, peritoneum pericardium (nonrheumatic) I31.Ø	ity Z92.82 Admission (for) — see also Encounter (for)	breast Z44.3 🗹
focal I31.8	adjustment (of)	dental Z46.3
rheumatic lø9.2	artificial	eye Z44.2 🗹
tuberculous A18.84 pericholecystic K82.8	arm Z44.00- ☑ complete Z44.01- ☑	leg — <i>see</i> Admission, adjustment, artificial, leg specified NEC Z44.8
perigastric — <i>see</i> Adhesions, peritoneum	partial Z44.02-	spectacles Z46.0
periovarian N73.6	eye Z44.2 ✓	aftercare — see also Aftercare Z51.89
periprostatic N42.89 perirectal — <i>see</i> Adhesions, peritoneum	leg Z44.10- ☑	postpartum immediately after delivery Z39.0
perirenal N28.89	complete Z44.11- ☑ partial Z44.12- ☑	routine follow-up Z39.2
peritoneum, peritoneal (postinfective) K66.Ø	brain neuropacemaker Z46.2	radiation therapy (antineoplastic) Z51.0
with obstruction (intestinal) K56.5Ø complete K56.52	implanted Z45.42	attention to artificial opening (of) Z43.9 artificial vagina Z43.7
incomplete K56.51	breast	colostomy Z43.3
partial K56.51	implant Z45.81 ☑ prosthesis (external) Z44.3 ☑	cystostomy Z43.5
congenital Q43.3	colostomy belt Z46.89	enterostomy Z43.4
pelvic, female N73.6 postprocedural N99.4	contact lenses Z46.0	gastrostomy Z43.1 ileostomy Z43.2
postprocedural N99.4 postpartal, pelvic N73.6	cystostomy device Z46.6	jejunostomy Z43.4
postprocedural K66.Ø	dental prosthesis Z46.3 device NEC	nephrostomy Z43.6
to uterus N73.6	abdominal Z46.89	specified site NEC Z43.8
peritubal N73.6 periureteral N28.89	implanted Z45.89	intestinal tract Z43.4 urinary tract Z43.6
periuterine N73.6	cardiac Z45.09	tracheostomy Z43.0
perivesical N32.89	defibrillator (with synchronous cardiac pacemaker) Z45.02	ureterostomy Z43.6
perivesicular (seminal vesicle) N5Ø.89	pacemaker (cardiac resynchronization	urethrostomy Z43.6
pleura, pleuritic J94.8 tuberculous NEC A15.6	therapy (CRT-P)) Z45.018	breast augmentation or reduction Z41.1 breast reconstruction following mastectomy Z42.1
pleuropericardial J94.8	pulse generator Z45.010 resynchronization therapy defibrillator	change of
postoperative (gastrointestinal tract) K66.0	(CRT-D) Z45.02	dressing (nonsurgical) Z48.00
with obstruction — see also Obstruction, intestine,	hearing device Z45.328	neuropacemaker device (brain) (peripheral nerve) (spinal cord) Z46.2
postoperative K91.30 due to foreign body accidentally left in wound —	bone conduction Z45.320	implanted Z45.42
see Foreign body, accidentally left during a	cochlear Z45.321 infusion pump Z45.1	surgical dressing Z48.Ø1
procedure	nervous system Z45 49	circumcision, ritual or routine (in absence of diagnosis)
pelvic peritoneal N99.4 urethra — see Stricture, urethra, postprocedural	CSF drainage Z45.41	Z41.2 clinical research investigation (control) (normal com-
vagina N99.2	hearing device — see Admission, adjust-	parison) (participant) ZØØ.6
postpartal, old (vulva or perineum) N9Ø.89	ment, device, implanted, hearing device	contraceptive management Z30.9
preputial, prepuce N47.5	neuropacemaker Z45.42	cosmetic surgery NEC Z41.1 counseling — see also Counseling
pulmonary J98.4 pylorus — <i>see</i> Adhesions, peritoneum	visual substitution Z45.31	dietary Z71.3
sciatic nerve — see Lesion, nerve, sciatic	specified NEC Z45.89 vascular access Z45.2	gestational carrier Z31.7
seminal vesicle N5Ø.89	visual substitution Z45.31	HIV Z71.7
shoulder (joint) — see Capsulitis, adhesive	nervous system Z46.2	human immunodeficiency virus Z71.7 nonattending third party Z71.0
sigmoid flexure — see Adhesions, peritoneum spermatic cord (acquired) N50.89	implanted — see Admission, adjustment,	procreative management NEC Z31.69
congenital Q55.4	device, implanted, nervous system orthodontic Z46.4	delivery, full-term, uncomplicated O8Ø
spinal canal G96.12	prosthetic Z44.9	cesarean, without indication O82 desensitization to allergens Z51.6
stomach — see Adhesions, peritoneum	arm — see Admission, adjustment, artificial,	dietary surveillance and counseling Z71.3
subscapular — <i>see</i> Capsulitis, adhesive temporomandibular M26.61- ☑	arm	ear piercing Z41.3
tendinitis (see also Tenosynovitis, specified type NEC)	breast Z44.3 ☑ dental Z46.3	examination at health care facility (adult) — see also
shoulder — <i>see</i> Capsulitis, adhesive	eye Z44.2 ▼	Examination Z00.00 with abnormal findings Z00.01
testis N44.8 tongue, congenital (to gum or roof of mouth) Q38.3	leg — <i>see</i> Admission, adjustment, artificial,	clinical research investigation (control) (normal
acquired K14.8	leg specified type NEC Z44.8	comparison) (participant) Z00.6
trachea J39.8	substitution	dental ZØ1.20 with abnormal findings ZØ1.21
tubo-ovarian N73.6	auditory Z46.2	donor (potential) ZØØ.5
tunica vaginalis N44.8 uterus N73.6	implanted — see Admission, adjustment,	ear ZØ1.1Ø
internal N85.6	device, implanted, hearing device nervous system Z46.2	with abnormal findings NEC ZØ1.118
to abdominal wall N73.6	implanted — see Admission, adjustment,	eye ZØ1.ØØ with abnormal findings ZØ1.Ø1
vagina (chronic) N89.5	device, implanted, nervous system	following failed vision screening ZØ1.020
postoperative N99.2 vitreomacular H43.82- ▼	visual Z46.2	with abnormal findings ZØ1.Ø21
vitreous H43.89	implanted Z45.31 urinary Z46.6	general, specified reason NEC ZØØ.8
vulva N90.89	hearing aid Z46.1	hearing ZØ1.10 with abnormal findings NEC ZØ1.118
Adia (Holmos) nunil or syndroma	implanted — see Admission, adjustment, device,	infant or child (over 28 days old) ZØØ.129
Adie (-Holmes) pupil or syndrome — see Anomaly, pupil, function, tonic pupil	implanted, hearing device ileostomy device Z46.89	with abnormal findings ZØØ.121
Adiponecrosis neonatorum P83.88	intestinal appliance or device NEC Z46.89	postpartum checkup Z39.2

	C11.2	Malignant neoplasm of lateral wall of nasopharynx Malignant neoplasm of fossa of Rosenmüller Malignant neoplasm of opening of auditory tube	icc	C15.5	Malignant neoplasm of lower third of esophagus [XOLUDISST] malignant neoplasm of cardio-esophageal jun (C16.0)	nction
	C11.3	Malignant neoplasm of pharyngeal recess Malignant neoplasm of anterior wall of nasopharynx	icc		Malignant neoplasm of overlapping sites of esophagu Malignant neoplasm of esophagus, unspecified	S HCC
		Malignant neoplasm of floor of nasopharynx Malignant neoplasm of nasopharyngeal (anterior) (posterior) surface of soft palate	√4 th C16	Malig	inant neoplasm of stomach additional code to identify:	
		Malignant neoplasm of posterior margin of nasal choana Malignant neoplasm of posterior margin of nasal septum		al	Icohol abuse and dependence (F10) WESS malignant carcinoid tumor of the stomach (C7A.092)	
C12	C11.9 Malig	Malignant neoplasm of nasopharyngeal wall NOS nant neoplasm of pyriform sinus	icc	C16.Ø	Malignant neoplasm of cardia Malignant neoplasm of cardiac orifice Malignant neoplasm of cardio-esophageal junction Malignant neoplasm of esophagus and stomach Malignant neoplasm of qastro-esophageal junction	ESR COM
	Use	gnant neoplasm of pyriform fossa additional code to identify:				ESR COM
	ex	posure to environmental tobacco smoke (Z77.22) posure to tobacco smoke in the perinatal period (P96.81) story of tobacco dependence (Z87.891)			3	ESR COM
	oc to	ccupational exposure to environmental tobacco smoke (Z57.31) bacco dependence (F17) bacco use (Z72.0)		C16.4	Malignant neoplasm of pylorus Malignant neoplasm of prepylorus	ESR COM
√ 4 th C13	Malig	nant neoplasm of hypopharynx		C16.5	Malignant neoplasm of pyloric canal Malignant neoplasm of lesser curvature of stomach,	
	e) e)	additional code to identify: posure to environmental tobacco smoke (Z77.22) posure to tobacco smoke in the perinatal period (P96.81)			unspecified Malignant neoplasm of lesser curvature of stomach, not classifiable to C16.1-C16.4	ESR COM
	to to	story of tobacco dependence (Z87.891) cupational exposure to environmental tobacco smoke (Z57.31) bacco dependence (F17) bacco use (Z72.0)		C16.6	Malignant neoplasm of greater curvature of stomach, unspecified Malignant neoplasm of greater curvature of stomach, no classifiable to C16.0-C16.4	ESR COM
	DEF	DES2 malignant neoplasm of pyriform sinus (C12): Hypopharynx: Lower portion of pharynx (throat); communicates w	ith	C16.8	Malignant neoplasm of overlapping sites of stomach	ESR COM
	C13.Ø	g	ICC		Malignant neoplasm of stomach, unspecified Gastric cancer NOS	ESR COM
	C13.1	hypopharyngeal aspect Malignant neoplasm of aryepiglottic fold, marginal zone Malignant neoplasm of aryepiglottic fold NOS	₹40 C17	EXCL	mant neoplasm of small intestine WEST malignant carcinoid tumors of the small intestine (CTA 2: 2016, 10, 19	.Ø1)
		Malignant neoplasm of interarytenoid fold, marginal zone Malignant neoplasm of interarytenoid fold NOS		C17.0	Malignant neoplasm of duodenum	ESR COM
		Malignant neoplasm of aryepiglottic fold or interarytenoid fold, laryngeal aspect (C32.1)			Malignant neoplasm of ileum	ESR COM
		Malignant neoplasm of posterior wall of hypopharynx	ICC	C17.3	malignant neoplasm of ileocecal valve (C18.0), Meckel's diverticulum, malignant EXCLUDES1 Meckel's diverticulum, congenital (Q43.0)	ESR COM
	C13.9	hypopharynx Malignant neoplasm of hypopharynx, unspecified Malignant neoplasm of hypopharyngeal wall NOS	CC		DEF: Congenital, abnormal remaint of embryonic digesti system development that leaves a sacculation or outpouc from the wall of the small intestine near the terminal part ileum made of acid-secreting tissue as in the stomach.	hing
√ 4 ¹⁰ C14	cavity	nant neoplasm of other and ill-defined sites in the lip) or and pharynx	al	C17.8	Malignant neoplasm of overlapping sites of small	ESR COM
	al	additional code to identify: cohol abuse and dependence (F10) posure to environmental tobacco smoke (Z77, 22)		C17.9	Malignant neoplasm of small intestine, unspecified	ESR COM
	e) hi	sposure to tobacco smoke in the perinatal period (P96.81) story of tobacco dependence (Z87.891)	√4 th C18		nant neoplasm of colon UDEST malignant carcinoid tumors of the colon (C7A.02-)	
	to	ccupational exposure to environmental tobacco smoke (Z57.31) bacco dependence (F17) bacco use (Z72.0)		C18.Ø	Malignant neoplasm of cecum Malignant neoplasm of ileocecal valve	HCC
	EXCL	IDES 1 malignant neoplasm of oral cavity NOS (CØ6.9)			Malignant neoplasm of appendix Malignant neoplasm of ascending colon	нсс
			icc icc		Malignant neoplasm of hepatic flexure	нсс
		DEF: Waldeyer's ring: Ring of lymphoid tissue that is made up of the two palatine tonsils, the pharyngeal tonsil (adenoid), and the	of and		Malignant neoplasm of transverse colon	HCC
		lingual tonsil. It functions as the defense against infection and assists with the development of the immune system.			Malignant neoplasm of splenic flexure Malignant neoplasm of descending colon	нсс
	C14.8	Malignant neoplasm of overlapping sites of lip, oral cavity and pharynx	icc .	C18.7	Malignant neoplasm of sigmoid colon Malignant neoplasm of sigmoid (flexure) SCHUDEST malignant neoplasm of rectosigmoid junction	HCC (C19)
		Primary malignant neoplasm of two or more contiguous sites lip, oral cavity and pharynx			Malignant neoplasm of overlapping sites of colon	нсс
		EXCLUDES 1 "book leaf" neoplasm [ventral surface of tongue and floor of mouth] (C06.89)	'	C18.9	Malignant neoplasm of colon, unspecified Malignant neoplasm of large intestine NOS	нсс
EXCL	UDES 1	cant neoplasms of digestive organs (C15-C26) (Aposi's sarcoma of gastrointestinal sites (C46.4) (pastrointestinal stromal tumors (C49.A-)	C19	Mali Mali	inant neoplasm of rectosigmoid junction ignant neoplasm of colon with rectum ignant neoplasm of rectosigmoid (colon) The state of the colon (C7A.02-)	нсс
	_	nant neoplasm of esophagus	C20		nant neoplasm of rectum	нсс
	Use al	additional code to identify: cohol abuse and dependence (F10)		Mali	ignant neoplasm of rectal ampulla WDES 1 malignant carcinoid tumor of the rectum (C7A.026)	
		3	icc			
HCC CMS-I	ICC	RX RV HCC ESR ESRD HCC COM Commercial HCC N No	ewhorn Age: 0	D 0	Pediatric Age: 0-17 Maternity Age: 9-64 A Adult Ag	o. 15 124

ZE4h		F51.Ø9	physiological condition			F52.8	Other sexual dysfunction not due to a substance or know physiological condition Excessive sexual drive	n
√ 5	F51.1	conditio	omnia not due to a substance or known physiolo on	gicai			Nymphomania	
		EXCLUDI	alcohol related hypersomnia (F10.182, F10.282, F10.982)			F52.9	Satyriasis Unspecified sexual dysfunction not due to a substance or	
			drug-related hypersomnia (F11.182, F11.282, F1 F13.182, F13.282, F13.982, F14.182, F14.28	32,		. 52.5	known physiological condition Sexual dysfunction NOS	
			F14.982, F15.182, F15.282, F15.982, F19.18 F19.282, F19.982)	32,	√4 th F53		al and behavioral disorders associated with the perium, not elsewhere classified	
			hypersomnia NOS (G47.10) hypersomnia due to known physiological condit	ion		EXCL	mood disorders with psychotic features (F30.2, F31.2, F31.5 F31.64, F32.3, F33.3)	·,
			(G47.10) idiopathic hypersomnia (G47.11, G47.12) narcolepsy (G47.4-)				rs 1.04, rs 2.3, rs 3.3) postpartum dysphoria (090.6) psychosis in schizophrenia, schizotypal, delusional, and otl psychotic disorders (F20-F29)	her
			Primary hypersomnia			AHA	A: 2018, 4Q, 8	
		F51.12	Insufficient sleep syndrome EXCLUDES 1 sleep deprivation (Z72.820)			F53.Ø	Postpartum depression Postnatal depression, NOS	MQ
		F51.13	Hypersomnia due to other mental disorder Code also associated mental disorder			E52 1	Postpartum de pression, NOS Puerperal psychosis	Mo
		F51.19	Other hypersomnia not due to a substance or k	nown		F33.1	Postpartum psychosis	ΙШΨ
	FF4 2	Cl	physiological condition				Puerperal psychosis, NOS	
	F51.3	Non-r	alking [somnambulism] rapid eye movement sleep arousal disorders, sleepw	alking	F54	diseas	nological and behavioral factors associated with disorders ises classified elsewhere	or
	F51.4	,	ype errors [night terrors]				chological factors affecting physical conditions de first the associated physical disorder, such as:	
		Non-r	rapid eye movement sleep arousal disorders, sleep to ype	error		as	sthma (J45) Iermatitis (L23-L25)	
	F51.5	,	are disorder			ga	astric ulcer (K25)	
	FF1 0		n anxiety disorder				nucous colitis (K58) alcerative colitis (K51)	
	F31.0		eep disorders not due to a substance or known ogical condition				urticaria (L50) 100582 tension-type headache (G44.2)	
	F51.9		isorder not due to a substance or known physiol on, unspecified		√4th E55		e of non-psychoactive substances	
			onal sleep disorder NOS				abuse of psychoactive substances (F10-F19)	
√4 th F52			ction not due to a substance or known				Abuse of antacids	
			condition act syndrome (F48.8)				Abuse of herbal or folk remedies Abuse of laxatives	
		Hypoact	tive sexual desire disorder			F55.3	Abuse of steroids or hormones	
		Male h	or loss of sexual desire hypoactive sexual desire disorder				Abuse of vitamins Abuse of other non-psychoactive substances	
			l anhedonia 31 decreased libido (R68.82)		F59		ecified behavioral syndromes associated with physiolog	iical
	F52.1	Sexual a	aversion disorder I aversion and lack of sexual enjoyment			distur	rbances and physical factors chogenic physiological dysfunction NOS	,icui
$\sqrt{5}^{\text{th}}$	F52.2		arousal disorders e of genital response		D	isorde	ers of adult personality and behavior (F6Ø-F69)	
			Male erectile disorder	♂	√4 th F6Ø	Specif	ific personality disorders	
			Erectile disorder Psychogenic impotence	·		F6Ø.Ø	Paranoid personality disorder	HCC
			EXCLUDES 1 impotence of organic origin (N52)				Expansive paranoid personality (disorder) Fanatic personality (disorder)	
		F52.22	impotence NOS (N52) Female sexual arousal disorder	Q			Paranoid personality (disorder) Querulant personality (disorder)	
_			Female sexual interest/arousal disorder				Sensitive paranoid personality (disorder)	
√5 th	F52.3		ic disorder ted orgasm				EXCLUDES 2 paranoia (F22) paranoia querulans (F22)	
			ogenic anorgasmy				paranoid psychosis (F22) paranoid schizophrenia (F20.0)	
			Female orgasmic disorder Male orgasmic disorder	Ç o			paranoid state (F22)	
			Delayed ejaculation			F6Ø.1	Schizoid personality disorder (F84.5) Asperger's syndrome (F84.5)	HCC
			ure ejaculation mus not due to a substance or known	შ			delusional disorder (F22)	
	F32.3	physiolo	ogical condition	¥			schizoid disorder of childhood (F84.5) schizophrenia (F20)	
			ogenic vaginismus S 2 vaginismus (due to a known physiological condi	tion)			schizotypal disorder (F21)	_
			(N94.2)			F60.2	Antisocial personality disorder Amoral personality (disorder)	HCC
		vagina	Psychogenic response resulting in painful contractions al canal muscles. This condition can be severe enough				Asocial personalitý (disorder) Dissocial personality disorder	
	F52 6		nt sexual intercourse. Punia not due to a substance or known				Psychopathic personality (disorder)	
	rJ2.0	physiolo	ogical condition				Sociopathic personality (disorder) EXGLUDES 1 conduct disorders (F91)	
			o-pelvic pain or penetration disorder ogenic dyspareunia				EXCLUDES 2 borderline personality disorder (F6Ø.3)	
			dyspareunia (due to a known physiological cond	lition)		F6Ø.3	Borderline personality disorder Aggressive personality (disorder)	HCC
			(N94.1-)				Emotionally unstable personality disorder	
							Explosive personality (disorder) EXCLUDES 2 antisocial personality disorder (F60.2)	

Unspecified Dx



Chapter 9. Diseases of the Circulatory System Mental, Behavioral, and Neurodevelopmental Disorders

Chapter 18. Symptoms, Signs and Abnormal Clinical and Laboratory Findings

```
Chapter 18. Symptoms, Signs and Abnormal Clinical and Laboratory Findings
          R41.2 Retrograde amnesia
                                                                                           R44.0 Auditory hallucinations
          R41.3 Other amnesia
                                                                                           R44.1 Visual hallucinations
                   Amnesia NOS
                                                                                           R44.2 Other hallucinations
                   Memory loss NOS
                                                                                           R44.3 Hallucinations, unspecified
                   EXCLUDES 1 amnestic disorder due to known physiologic condition
                                                                                           R44.8 Other symptoms and signs involving general sensations and
                                   (FØ4)
                                                                                                  perceptions
                              amnestic syndrome due to psychoactive substance use
                                                                                           R44.9 Unspecified symptoms and signs involving general
                                   (F1Ø-F19 with 5th character .6)
                                                                                                  sensations and perceptions
                              mild memory disturbance due to known physiological
                                   condition (FØ6.8)
                                                                                 R45 Symptoms and signs involving emotional state
                              transient global amnesia (G45.4)
                                                                                           R45.Ø Nervousness
          R41.4 Neurologic neglect syndrome
                                                                                                    Nervous tension
                   Asomatognosia
                                                                                           R45.1 Restlessness and agitation
                   Hemi-akinesia
                   Hemi-inattention
                                                                                           R45.2 Unhappiness
                   Hemispatial neglect
                                                                                           R45.3 Demoralization and apathy
                   Left-sided neglect
                                                                                                     EXCLUDES 1 anhedonia (R45.84)
                   Sensory neglect
                                                                                           R45.4 Irritability and anger
                   Visuospatial neglect
                                                                                           R45.5 Hostility
                   EXCLUDES 1 visuospatial deficit (R41.842)
                                                                                           R45.6 Violent behavior
     R41.8 Other symptoms and signs involving cognitive functions and
                                                                                           R45.7 State of emotional shock and stress, unspecified
                 awareness
                                                                          QA
                                                                                      R45.8 Other symptoms and signs involving emotional state
                 R41.81 Age-related cognitive decline
                            Senility NOS
                                                                                                  R45.81 Low self-esteem
                 R41.82 Altered mental status, unspecified
                                                                                                  R45.82
                                                                                                           Worries
                            Change in mental status NOS
                                                                                                           Excessive crying of child, adolescent or adult
                                                                                                  R45.83
                             EXCLUDES 1 altered level of consciousness (R4Ø.-)
                                                                                                              EXCLUDES 1 excessive crying of infant (baby) R68.11
                                      altered mental status due to known
                                                                                                  R45.84 Anhedonia
                                           condition—code to condition
                                      delirium NOS (R41.Ø)
                                                                                                           Homicidal and suicidal ideations
                                                                                                  R45.85
                            AHA: 2012, 4Q, 97
                                                                                                              EXCLUDES 1 suicide attempt (T14.91)
                 R41.83 Borderline intellectual functioning
                                                                                                           R45.850 Homicidal ideations
                            IQ level 71 to 84
                                                                                                           R45.851 Suicidal ideations
                            EXCLUDES 1 intellectual disabilities (F7Ø-F79)
                                                                                                                         DEF: Thoughts of committing suicide but no
            R41.84 Other specified cognitive deficit
                                                                                                                         ctual attempt of suicide has been made.
                            EXCLUDES 1 cognitive deficits as sequelae of
                                                                                                  R45.86 Emotional lability
                                           cerebrovascular disease (169.01
                                                                                                  R45.87
                                                                                                           Impulsiveness
                                           169.11-, 169.21-, 169.31-, 169.81-,
                                                                                                  R45.88
                                                                                                           Nonsuicidal self-harm
                                           169.91-)
                                                                                                              Nonsuicidal self-injury
                          R41.840 Attention and concentration deficit
                                                                                                              Nonsuicidal self-mutilation
                                       EXCLUDES 1 attention-deficit hyperactivity
                                                                                                              Self-inflicted injury without suicidal intent
                                                     disorders (F90.-)
                                                                                                              Code also injury, if known
                          R41.841 Cognitive communication deficit
                                                                                                   R45.89 Other symptoms and signs involving emotional
                          R41.842 Visuospatial deficit
                          R41.843 Psychomotor deficit
                                                                                     R46 Symptoms and signs involving appearance and behavior
                          R41.844 Frontal lobe and executive function deficit
                                                                                             EXCLUDES 1 appearance and behavior in schizophrenia, schizotypal and
                 R41.89
                         Other symptoms and signs involving cognitive
                                                                                                            delusional disorders (F2Ø-F29)
                          functions and awarenes
                                                                                                        mental and behavioral disorders (FØ1-F99)
                            Anosognosia
                                                                                           R46.Ø Very low level of personal hygiene
          R41.9 Unspecified symptoms and signs involving cognitive
                                                                                           R46.1 Bizarre personal appearance
                 functions and awareness
                                                                                           R46.2 Strange and inexplicable behavior
                   Unspecified neurocognitive disorder
                                                                                           R46.3 Overactivity
    R42 Dizziness and giddiness
                                                                            Q
                                                                                           R46.4 Slowness and poor responsiveness
            Light-headed
                                                                                                     EXCLUDES 1 stupor (R4Ø.1)
            Vertigo NOS
            EXCLUDES 1
                      vertiginous syndromes (H81.-)
                                                                                           R46.5 Suspiciousness and marked evasiveness
                      vertigo from infrasound (T75.23)
                                                                                           R46.6 Undue concern and preoccupation with stressful events
R43 Disturbances of smell and taste
                                                                                           R46.7 Verbosity and circumstantial detail obscuring reason for
          R43.0 Anosmia
                                                                                      √5<sup>th</sup> R46.8
                   DEF: Permanent or transient absence of smell that may be
                                                                                                  Other symptoms and signs involving appearance and
                   congenital or acquired.
                                                                                                  behavior
          R43.1 Parosmia
                                                                                                  R46.81 Obsessive-compulsive behavior
                   DEF: Abnormal perception of smell usually triggered by
                                                                                                              EXCLUDES 1 obsessive-compulsive disorder (F42.-)
                   environmental odors.
                                                                                                  R46.89 Other symptoms and signs involving appearance
          R43.2 Parageusia
                                                                                                           and behavior
                   DEF: Abnormal perception of taste.
          R43.8 Other disturbances of smell and taste
                                                                                     Symptoms and signs involving speech and voice (R47-R49)
                   Mixed disturbance of smell and tastem
                                                                                 R47 Speech disturbances, not elsewhere classified
          R43.9 Unspecified disturbances of smell and taste
                                                                                             EXCLUDES 1 autism (F84.0)
R44 Other symptoms and signs involving general sensations and
                                                                                                        cluttering (F8Ø.81)
          perceptions
                                                                                                        specific developmental disorders of speech and language
            EXCLUDES 1 alcoholic hallucinations (F1Ø.151, F1Ø.251, F1Ø.951)
                                                                                                             (F8Ø.-)
                      hallucinations in drug psychosis (F11-F19 with fifth to sixth
                                                                                                        stuttering (F8Ø.81)
                            characters 51)
                                                                                      R47.Ø Dysphasia and aphasia
                      hallucinations in mood disorders with psychotic symptoms
                                                                                                  R47.01 Aphasia
                            (F3Ø.2, F31.5, F32.3, F33.3)
                                                                                                              EXCLUDES 1 aphasia following cerebrovascular disease
                      hallucinations in schizophrenia, schizotypal and delusional
                                                                                                                            (169. with final characters -20)
                             disorders (F2Ø-F29)
```

EXCLUDES 2 disturbances of skin sensation (R2Ø.-)

progressive isolated aphasia (G31.01)

Appendix A: Valid 3-character ICD-10-CM Codes

		1	
AØ9	Infectious gastroenteritis and colitis, unspecified	E46	Unspecified protein-calorie malnutrition
A33	Tetanus neonatorum	E52	Niacin deficiency [pellagra]
A34	Obstetrical tetanus	E54	Ascorbic acid deficiency
A35	Other tetanus	E58	Dietary calcium deficiency
A46	Erysipelas	E59	Dietary selenium deficiency
A55	Chlamydial lymphogranuloma (venereum)	E6Ø	Dietary zinc deficiency
A57	Chancroid	E65	Localized adiposity
A58	Granuloma inguinale	E68	Sequelae of hyperalimentation
A64	Unspecified sexually transmitted disease	FØ4	Amnestic disorder due to known physiological condition
A65	Nonvenereal syphilis	FØ5	Delirium due to known physiological condition
A7Ø	Chlamydia psittaci infections	FØ9	Unspecified mental disorder due to known physiological condition
A78	Q fever	F21	Schizotypal disorder
A86	Unspecified viral encephalitis	F22	Delusional disorders
A89	Unspecified viral infection of central nervous system	F23	Brief psychotic disorder
A9Ø	Dengue fever [classical dengue]	F24	Shared psychotic disorder
A91	Dengue hemorrhagic fever	F28	Other psychotic disorder not due to a substance or known
A94	Unspecified arthropod-borne viral fever		physiological condition
A99	Unspecified viral hemorrhagic fever	F29	Unspecified psychosis not due to a substance or known physiological
BØ3	Smallpox	F20	condition
BØ4	Monkeypox	F39	Unspecified mood [affective] disorder
BØ9	Unspecified viral infection characterized by skin and mucous	F54	Psychological and behavioral factors associated with disorders or diseases classified elsewhere
	membrane lesions	F59	Unspecified behavioral syndromes associated with physiological
B2Ø	Human immunodeficiency virus [HIV] disease	1 33	disturbances and physical factors
B49	Unspecified mycosis	F66	Other sexual disorders
B54	Unspecified malaria	F69	Unspecified disorder of adult personality and behavior
B59	Pneumocystosis	F7Ø	Mild intellectual disabilities
B64	Unspecified protozoal disease	F71	Moderate intellectual disabilities
B72	Dracunculiasis	F72	Severe intellectual disabilities
B75	Trichinellosis	F73	Profound intellectual disabilities
B79	Trichuriasis	F79	Unspecified intellectual disabilities
B8Ø	Enterobiasis	F82	Specific developmental disorder of motor function
B86	Scabies	F88	Other disorders of psychological development
B89	Unspecified parasitic disease	F89	Unspecified disorder of psychological development
B91	Sequelae of poliomyelitis	F99	Mental disorder, not otherwise specified
B92	Sequelae of leprosy	GØ1	Meningitis in bacterial diseases classified elsewhere
CØ1	Malignant neoplasm of base of tongue	GØ2	Meningitis in other infectious and parasitic diseases classified
CØ7	Malignant neoplasm of parotid gland		elsewhere
C12	Malignant neoplasm of pyriform sinus Malignant neoplasm of rectosigmoid junction	GØ7	Intracranial and intraspinal abscess and granuloma in diseases
C19		6.60	classified elsewhere
C2Ø	Malignant neoplasm of rectum	GØ8	Intracranial and intraspinal phlebitis and thrombophlebitis
C23 C33	Malignant neoplasm of gallbladder Malignant neoplasm of trachea	GØ9	Sequelae of inflammatory diseases of central nervous system
C37	Malignant neoplasm of thymus	G1Ø	Huntington's disease
C52	Malignant neoplasm of vagina	G14	Postpolio syndrome
C55	Malignant neoplasm of uterus, part unspecified	G2Ø	Parkinson's disease
C58	Malignant neoplasm of placenta	G26	Extrapyramidal and movement disorders in diseases classified elsewhere
C61	Malignant neoplasm of prostate	G35	Multiple sclerosis
C73	Malignant neoplasm of thyroid gland	G53	Cranial nerve disorders in diseases classified elsewhere
D34	Benign neoplasm of thyroid gland	G55	Nerve root and plexus compressions in diseases classified elsewhere
D45	Polycythemia vera	G59	Mononeuropathy in diseases classified elsewhere
D62	Acute posthemorrhagic anemia	G63	Polyneuropathy in diseases classified elsewhere
D65	Disseminated intravascular coagulation [defibrination syndrome]	G64	Other disorders of peripheral nervous system
D66	Hereditary factor VIII deficiency	G94	Other disorders of brain in diseases classified elsewhere
D67	Hereditary factor IX deficiency	H22	Disorders of iris and ciliary body in diseases classified elsewhere
D71	Functional disorders of polymorphonuclear neutrophils	H28	Cataract in diseases classified elsewhere
D77	Other disorders of blood and blood-forming organs in diseases	H32	Chorioretinal disorders in diseases classified elsewhere
	classified elsewhere	H36	Retinal disorders in diseases classified elsewhere
EØ2	Subclinical iodine-deficiency hypothyroidism	H42	Glaucoma in diseases classified elsewhere
E15	Nondiabetic hypoglycemic coma	IØØ	Rheumatic fever without heart involvement
E35	Disorders of endocrine glands in diseases classified elsewhere	I1Ø	Essential (primary) hypertension
E4Ø	Kwashiorkor	132	Pericarditis in diseases classified elsewhere
E41	Nutritional marasmus	138	Endocarditis, valve unspecified
E42	Marasmic kwashiorkor	139	Endocarditis and heart valve disorders in diseases classified
E43	Unspecified severe protein-calorie malnutrition		elsewhere
E45	Retarded development following protein-calorie malnutrition		
		1	

ICD-10-CM 2023 Appendixes-1

Appendix C: Z Codes for Long-Term Drug Use with Associated Drugs

This resource correlates the Z codes that are used to identify current long-term drug use with a list of drugs that are typically categorized to that class of drug. These lists

are not all-inclusive, providing only the more commonly used drugs. Septra Z79.Ø1 Long term (current) use of Azactam anticoagulants Azithromycin Seromycin Angiomax Bactrim Silvadene Argatroban Bactroban Sivextro Arixtra Biaxin XL Solodyn Bevyxxa Cefazolin sodium Streptomycin sulfate Coumadin Ceftriaxone Suprax Eliquis Cefzil Synercid Fragmin Centany Talicia Heparin Cephalexin **Tazicef** Jantoven Cipro Teflaro Lovenox Ciprofloxacin Tetracycline HCI Pradaxa Clarithromycin **Tobramycin** Savaysa Trimethoprim Cleocin Warfarin Tygacil Clindamycin Xarelto Cubicin Unasyn Daptomycin Vabomere Z79.02 Long term (current) use of Dificid Vancocin HC antithrombotics/antiplatelets Doxycycline Vancomycin HCI Aggrastat Dynacin Vibativ Aggrenox E.E.S. Vibramycin Brilinta Clopidogrel bisulfate Ertapenem Xenleta **ERYC** Xifaxan **Effient** Erygel Zerbaxa Integrilin EryPed Zinacef Persantine Ery-Tab Zithromax Plavix Erythrocin Prasugrel Zosyn Erythromycin Zyvox Z79.1 Long term (current) use of non-Factive steroidal anti-inflammatories (NSAID) Fetroja contraceptives Flagyl Altavera Aleve Fortaz Alyacen Anaprox DS Garamycin Aranelle Arthrotec Gentamicin sulfate Ashlyna Caldolor Hiprex Aviane-28 Cambia Invanz Celebrex Balziva-28 Isoniazid Bekyree Colazal Keflex

Klaron

Lincocin

Macrobid

Maxipime

Mepron

Merrem

Minocin

Monodox

Monurol

Mycobutin

Nebupent

Neosporin

Macrodantin

Metronidazole

Long term (current) use of hormonal

Beyaz Brevicon 28-day Briellyn Camila Cryselle Cyclafem Cvclessa Dasetta Davsee Depo-Provera Depo-SubQ Provera Desogestrel:

Ethinyl Elinest Emoquette Enpresse-28 Enskyce Errin Estarylla Estrostep Fe Falmina Femhrt Gildagia Gildess Introvale

Z79.2

Daypro

Duexis

Feldene

Indocin

Motrin IB

Nabumetone

Mobic

Nalfon

Naprelan

Naprosyn

NeoProfen

Pentasa

Ponstel

Tivorbex

Voltaren

Zorvolex

Zipsor

Ibuprofen

Long term (current) use of antibiotics Altabax Amikacin Amoxicillin Ampicillin Augmentin Avelox

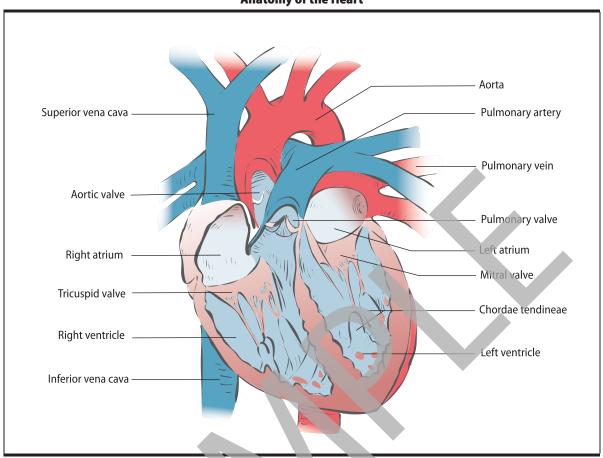
Nitrofurantoin Oracea Orbactiv Penicillin-VK Pentam Pfizerpen Priftin Primaxin Rifadin Rimactane

ICD-10-CM 2023

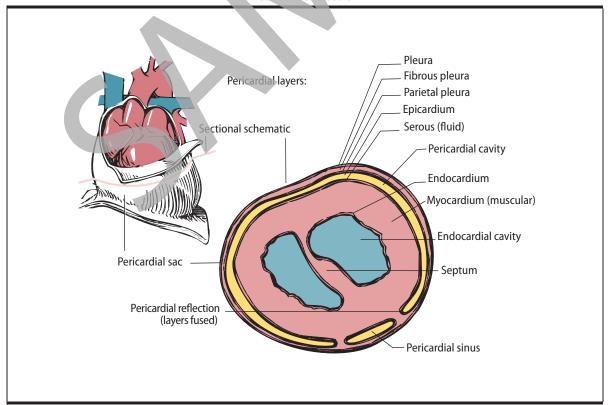
Illustrations ICD-10-CM 2023

Chapter 9. Diseases of the Circulatory System (IØØ-I99)

Anatomy of the Heart



Heart Cross Section



16-Illustrations ICD-10-CM 2023