



# ICD-10-CM Expert for Physicians

The complete official code set

Codes valid from October 1, 202 through September 30, 2022

2022

optum360coding.com

# Contents

Preface	iii
ICD-10-CM C	Official Preface iii
	ics of ICD-10-CM iii
How to Use IC	D-10-CM Expert for Physicians 2022 iv
Introduction	iiv
What's New	for 2022 iv
Conversion <sup>-</sup>	Гаble iv
10 Steps to 0	Correct Codingiv
Official ICD-	10-CM Guidelines for Coding and Reportingiv
Indexes	iv
Index to	Diseases and Injuriesiv
Neoplas	m Tableiv
Table of	Drugs and Chemicals v
External	Causes Index v
Index No	otations v
Tabular List	of Diseases vi
Code an	d Code Descriptionsvi
Tabular	Notations vi
Optum3	60 Notations vii
lcons	vii
Color Ba	rs viii
Footnot	es viii
Chapter-Lev	el Notations viii
Appendixes.	viii
Illustrations	ix
What's New fo	or 2022 x
Willat 5 HeW I	7. 2022
Official Unda	otoc v
	atesx
	atesx Jpdatesxvii
Proprietary l	Jpdatesxvii
Proprietary l	
Proprietary Conversion Ta	Updatesxviii able of ICD-10-CM Codesxix
Proprietary Conversion Ta	Updatesxviii able of ICD-10-CM Codesxix
Proprietary Conversion Ta	Jpdatesxvii
Proprietary Conversion Ta	Jpdatesxvii able of ICD-10-CM Codesxix orrect Codingxx
Conversion Ta  10 Steps to Co  ICD-10-CM Of	Jpdatesxvii able of ICD-10-CM Codesxix orrect Codingxx ficial Guidelines for Coding
Conversion Ta  10 Steps to Co  ICD-10-CM Of	Jpdatesxvii able of ICD-10-CM Codesxix orrect Codingxx
Proprietary Conversion Ta  10 Steps to Co  ICD-10-CM Off and Reporting	Jpdates
Proprietary Conversion Ta  10 Steps to Co  ICD-10-CM Off and Reporting	Jpdatesxvii able of ICD-10-CM Codesxix orrect Codingxx ficial Guidelines for Coding
Proprietary Conversion Ta  10 Steps to Co  ICD-10-CM Off and Reporting	Jpdates
Proprietary Conversion Ta  10 Steps to Co  ICD-10-CM Off and Reporting  ICD-10-CM Inc	Jpdates
Proprietary Conversion Ta  10 Steps to Co  ICD-10-CM Off and Reporting  ICD-10-CM Inc	Jpdates
Proprietary Conversion Ta  10 Steps to Co  ICD-10-CM Off and Reporting  ICD-10-CM Inc  ICD-10-CM Ne	Jpdates
Proprietary Conversion Ta  10 Steps to Co  ICD-10-CM Off and Reporting  ICD-10-CM Inc  ICD-10-CM Ne	Jpdates
Proprietary Conversion Ta  10 Steps to Co  ICD-10-CM Off and Reporting  ICD-10-CM Inc  ICD-10-CM Ne	Jpdates
Proprietary Conversion Ta  10 Steps to Co  ICD-10-CM Off and Reporting  ICD-10-CM Inc  ICD-10-CM Ne	Jpdates
Proprietary Conversion Ta  10 Steps to Co  ICD-10-CM Off and Reporting  ICD-10-CM Inc  ICD-10-CM Ne	Jpdates
Proprietary Conversion Ta  10 Steps to Co  ICD-10-CM Off and Reporting  ICD-10-CM Inc  ICD-10-CM Ta  ICD-10-CM Inc	Jordates
Proprietary Conversion Ta  10 Steps to Co  ICD-10-CM Off and Reporting  ICD-10-CM Inc  ICD-10-CM Ta  ICD-10-CM Inc  ICD-10-CM Inc  ICD-10-CM Inc	Jpdates
Proprietary Conversion Ta  10 Steps to Co  ICD-10-CM Off and Reporting  ICD-10-CM Inc  ICD-10-CM Ta  ICD-10-CM Inc	Jordates
Proprietary Conversion Ta  10 Steps to Co  ICD-10-CM Off and Reporting  ICD-10-CM Inc  ICD-10-CM Ta  ICD-10-CM Inc  ICD-10-CM Inc	Jpdates
Proprietary Conversion Ta  10 Steps to Co  ICD-10-CM Off and Reporting  ICD-10-CM Inc  ICD-10-CM Ta  ICD-10-CM Inc  ICD-10-CM Inc  ICD-10-CM Inc	Jpdates
Proprietary Conversion Ta  10 Steps to Co  ICD-10-CM Off and Reporting  ICD-10-CM Inc  ICD-10-CM Ta  ICD-10-CM Inc  ICD-10-CM Inc	Jpdates
Proprietary Conversion Ta  10 Steps to Co  ICD-10-CM Off and Reporting  ICD-10-CM Inc  ICD-10-CM Ta  ICD-10-CM Ta  Chapter 1.  Chapter 2.	Jpdates
Proprietary Conversion Ta  10 Steps to Co  ICD-10-CM Off and Reporting  ICD-10-CM Inc  ICD-10-CM Ta  ICD-10-CM Ta  Chapter 1.  Chapter 2.	Jpdates
Proprietary Conversion Ta  10 Steps to Co  ICD-10-CM Off and Reporting  ICD-10-CM Inc  ICD-10-CM Ta  ICD-10-CM Ta  Chapter 1.  Chapter 2.	Jpdates

	Chapter 5.	Mental, Behavioral, and Neurodevelopmental Disorders (FØ1-F99)543
	Chapter 6.	Diseases of the Nervous System (GØØ-G99)569
	Chapter 7.	Diseases of the Eye and Adnexa (HØØ-H59)593
	Chapter 8.	Diseases of the Ear and Mastoid Process (H6Ø-H95)631
	Chapter 9.	Diseases of the Circulatory System (100-199)643
	Chapter 10.	Diseases of the Respiratory System (JØØ-J99)687
	Chapter 11.	Diseases of the Digestive System (KØØ-K95)705
	Chapter 12.	Diseases of the Skin and Subcutaneous Tissue (LØØ-L99)
	Chapter 13.	Diseases of the Musculoskeletal System and Connective Tissue (MØØ-M99)751
	Chapter 14.	Diseases of the Genitourinary System (NØØ-N99)839
	Chapter 15.	Pregnancy, Childbirth, and the Puerperium (000-09A)859
	Chapter 16.	Certain Conditions Originating in the Perinatal Period (PØØ-P96)899
	Chapter 17.	Congenital Malformations, Deformations and Chromosomal Abnormalities (Q00-Q99)913
	Chapter 18.	Symptoms, Signs and Abnormal Clinical and Laboratory Findings (RØØ-R99)933
	Chapter 19.	Injury, Poisoning and Certain Other Consequences of External Causes (SØØ-T88)955
	Chapter 20.	External Causes of Morbidity (VØØ-Y99) 1157
	Chapter 21.	Factors Influencing Health Status and Contact With Health Services (ZØØ-Z99)1221
	Chapter 22.	Codes for Special Purposes (U00-U85) 1257
Δn	nondivoc	Appendixes-1
Αþ	•	Valid 3-character ICD-10-CM CodesAppendixes–1
		Pharmacology List 2021Appendixes – 3
		Z Codes for Long-Term Drug Use with
		Associated Drugs Appendixes–23
		Z Codes Only as Principal/First-Listed DiagnosisAppendixes-27
		Centers for Medicare & Medicaid Services Hierarchical Condition Categories (CMS-HCC) Appendixes–29
	Appendix F:	Centers for Medicare & Medicaid Services Quality Payment Program Appendixes–31
Ille	etrations	Illustrations-1
1110		Diseases of the Blood and Blood-forming Organs and
		Certain Disorders Involving the Immune Mechanism (D50–D89)Illustrations–1
		Red Blood Cells Illustrations-1
		White Blood Cell Illustrations–1
		Platelet Illustrations–2
		Coagulation Illustrations–2
		Spleen Anatomical Location and
		External Structures
	Chapter 4	Spleen Interior Structures Illustrations–3
		Endocrine, Nutritional and Metabolic Diseases (EØØ–E89)4
		Endocrine SystemIllustrations-4
		Thyroid Illustrations–5

ICD-10-CM 2022

	Thyroid and Parathyroid Glands	Illustrations-5		Lower Respiratory System	Illustrations-27
	Pancreas	Illustrations-6		Paranasal Sinuses	Illustrations-27
	Anatomy of the Adrenal Gland	Illustrations-6		Lung Segments	Illustrations-28
	Structure of an Ovary	Illustrations-7		Alveoli	Illustrations-28
	Testis and Associated Structures		Chapter 11.	Diseases of the Digestive System	
	Thymus	Illustrations-8		(KØØ–K95)	Illustrations-29
Chapter 6.	Diseases of the Nervous System			Digestive System	Illustrations-29
	(GØØ–G99)	Illustrations–9		Omentum and Mesentery	
	Brain	Illustrations-9		Peritoneum and Retroperitone	um Illustrations-30
	Cranial Nerves	Illustrations-9	Chapter 12.	Diseases of the Skin and Subcuta	neous
	Peripheral Nervous System	Illustrations-10		Tissue (LØØ–L99)	Illustrations–31
	Spinal Cord and Spinal Nerves			Nail Anatomy	Illustrations-31
	Nerve Cell	Illustrations-12		Skin and Subcutaneous Tissue	Illustrations-31
Chapter 7.	Diseases of the Eye and Adnexa		Chapter 13.	Diseases of the Musculoskeletal S	System
	(HØØ–H59)			and Connective Tissue (MØØ–M9	9) Illustrations–32
	Eye	Illustrations-13		Bones and Joints	Illustrations-32
	Posterior Pole of Globe/Flow of			Shoulder Anterior View	Illustrations-33
	Aqueous Humor	Illustrations-13		Shoulder Posterior View	Illustrations-33
	Lacrimal System	Illustrations-14		Elbow Anterior View	Illustrations-33
	Eye Musculature	Illustrations-14		Elbow Posterior View	Illustrations-33
	Eyelid Structures	Illustrations-14		Hand	
Chapter 8.	Diseases of the Ear and Mastoid			Hip Anterior View	Illustrations–34
	Process (H6Ø-H95)	Illustrations–15		Hip Posterior View	Illustrations-34
	Ear Anatomy	Illustrations–15		Knee Anterior View	Illustrations-34
Chapter 9.	Diseases of the Circulatory			Knee Posterior View	Illustrations-34
	System (IØØ–I99)			Foot	Illustrations-34
	Anatomy of the Heart	Illustrations-16		Muscles	Illustrations-35
	Heart Cross Section		Chapter 14.	Diseases of the Genitourinary	
	Heart Valves			System (NØØ–N99)	
	Heart Conduction System			Urinary System	Illustrations-36
	Coronary Arteries	Illustrations–18		Male Genitourinary System	Illustrations-37
	Arteries			Female Internal Genitalia	Illustrations-37
	Veins	Illustrations-20		Female Genitourinary Tract Lat	eral
	Internal Carotid and Vertebral			View	Illustrations-37
	Arteries and Branches	Illustrations-21	Chapter 15.	Pregnancy, Childbirth and the	
	External Carotid Artery and			Puerperium (OØØ–O9A)	Illustrations–38
	Branches			Term Pregnancy – Single	
	Branches of Abdominal Aorta			Gestation	Illustrations–38
	Portal Venous Circulation	Illustrations–22		Twin Gestation-Dichorionic-	
	Lymphatic System	Illustrations–23		Diamniotic (DI-DI)	Illustrations–38
	Axillary Lymph Nodes	Illustrations–24		Twin Gestation–Monochorioni	
	Lymphatic System of Head			Diamniotic (MO-DI)	
	and Neck			Twin Gestation–Monochorioni	
	Lymphatic Capillaries			Monoamniotic (MO-MO)	
	Lymphatic Drainage	Illustrations–25	Chapter 19.	Injury, Poisoning and Certain Oth	
Chapter 10.	Diseases of the Respiratory			Consequences of External Causes	
	System (JØØ–J99)			(SØØ-T88)	
	Respiratory System			Types of Fractures	
	Upper Respiratory System	Illustrations–27		Salter-Harris Fracture Types	Illustrations–40

ii ICD-10-CM 2022

# **10 Steps to Correct Coding**

Follow the 10 steps below to correctly code encounters for health care services.

# Step 1: Identify the reason for the visit or encounter (i.e., a sign, symptom, diagnosis and/or condition).

The medical record documentation should accurately reflect the patient's condition, using terminology that includes specific diagnoses and symptoms or clearly states the reasons for the encounter.

Choosing the main term that best describes the reason chiefly responsible for the service provided is the most important step in coding. If symptoms are present and documented but a definitive diagnosis has not yet been determined, code the symptoms. For outpatient cases, do not code conditions that are referred to as "rule out," "suspected," "probable," or "questionable." Diagnoses often are not established at the time of the initial encounter/visit and may require two or more visits to be established. Code only what is documented in the available outpatient records and only to the highest degree of certainty known at the time of the patient's visit. For inpatient medical records, uncertain diagnoses may be reported if documented at the time of discharge.

# Step 2: After selecting the reason for the encounter, consult the alphabetic index.

The most critical rule is to begin code selection in the alphabetic index. Never turn first to the tabular list. The index provides cross-references, essential and nonessential modifiers, and other instructional notations that may not be found in the tabular list.

#### Step 3: Locate the main term entry.

The alphabetic index lists conditions, which may be expressed as nouns or eponyms, with critical use of adjectives. Some conditions known by several names have multiple main entries. Reasons for encounters may be located under general terms such as admission, encounter, and examination. Other general terms such as history, status (post), or presence (of) can be used to locate other factors influencing health.

#### Step 4: Scan subterm entries.

Scan the subterm entries, as appropriate, being sure to review continued lines and additional subterms that may appear in the next column or on the next page. Shaded vertical guidelines in the index indicate the indentation level for each subterm in relation to the main terms.

#### Step 5: Pay close attention to index instructions.

- Parentheses () enclose nonessential modifiers, terms that are supplementary words or explanatory information that may or may not appear in the diagnostic statement and do not affect code selection.
- Brackets [] enclose manifestation codes that can be used only as secondary codes to the underlying condition code immediately preceding it. If used, manifestation codes must be reported with the appropriate etiology codes.
- Default codes are listed next to the main term and represent the condition most commonly associated with the main term or the unspecified code for the main term.
- "See" cross-references, identified by italicized type and "code by" cross-references indicate that another term must be referenced to locate the correct code.
- "See also" cross-references, identified by italicized type, provide alternative terms that may be useful to look up but are not mandatory.
- "Omit code" cross-references identify instances when a code is not applicable depending on the condition being coded.
- "With" subterms are listed out of alphabetic order and identify a presumed causal relationship between the two conditions they link.
- "Due to" subterms identify a relationship between the two conditions they link.

- "NEC," abbreviation for "not elsewhere classified," follows some main terms or subterms and indicates that there is no specific code for the condition even though the medical documentation may be very specific.
- "NOS," abbreviation for "not otherwise specified," follows some main terms or subterms and is the equivalent of unspecified; NOS signifies that the information in the medical record is insufficient for assigning a more specific code.
- Following references help coders locate alphanumeric codes that are out of sequence in the tabular section.
- Check-additional-character symbols flag codes that require additional characters to make the code valid; the characters available to complete the code should be verified in the tabular section.

# Step 6: Choose a potential code and locate it in the tabular list.

To prevent coding errors, always use both the alphabetic index (to identify a code) and the tabular list (to verify a code), as the index does not include the important instructional notes found in the tabular list. An added benefit of using the tabular list, which groups like things together, is that while looking at one code in the list, a coder might see a more specific one that would have been missed had the coder relied solely on the alphabetic index. Additionally, many of the codes require a fourth, fifth, sixth, or seventh character to be valid, and many of these characters can be found only in the tabular list.

# Step 7: Read all instructional material in the tabular section.

The coder must follow any Includes, Excludes 1 and Excludes 2 notes, and other instructional notes, such as "Code first" and "Use additional code," listed in the tabular list for the chapter, category, subcategory, and subclassification levels of code selection that direct the coder to use a different or additional code. Any codes in the tabular range AØØ.Ø-through T88.9- may be used to identify the diagnostic reason for the encounter. The tabular list encompasses many codes describing disease and injury classifications (e.g., infectious and parasitic diseases, neoplasms, symptoms, nervous and circulatory system etc.).

Codes that describe symptoms and signs, as opposed to definitive diagnoses, should be reported when an established diagnosis has not been made (confirmed) by the physician. Chapter 18 of the ICD-10-CM code book, "Symptoms, Signs, and Abnormal Clinical and Laboratory Findings, Not Elsewhere Classified" (codes RØØ.—R99), contains many, but not all, codes for symptoms.

ICD-10-CM classifies encounters with health care providers for circumstances other than a disease or injury in chapter 21, "Factors Influencing Health Status and Contact with Health Services" (codes ZØØ–Z99). Circumstances other than a disease or injury often are recorded as chiefly responsible for the encounter.

A code is invalid if it does not include the full number of characters (greatest level of specificity) required. Codes in ICD-10-CM can contain from three to seven alphanumeric characters. A three-character code is to be used only if the category is not further subdivided into four-, five-, six-, or seven-character codes. Placeholder character X is used as part of an alphanumeric code to allow for future expansion and as a placeholder for empty characters in a code that requires a seventh character but has no fourth, fifth, or sixth character. Note that certain categories require seventh characters that apply to all codes in that category. Always check the category level for applicable seventh characters for that category.

# Step 8: Consult the official ICD-10-CM conventions and quidelines.

The ICD-10-CM Official Guidelines for Coding and Reporting govern the use of certain codes. These guidelines provide both general and chapter-specific coding guidance.

xx ICD-10-CM 2022

Admission — continued	Admission — continued	Aftercare — continued
examination at health care facility — see also Examina-	removal of — continued	following surgery (for) (on)
tion — <i>continued</i> vision — <i>continued</i>	drains Z48.03 dressing (nonsurgical) Z48.00	amputation Z47.81 attention to
infant or child (over 28 days old) ZØØ.129	implantable subdermal contraceptive Z30.46	drains Z48.Ø3
with abnormal findings ZØØ.121	intrauterine contraceptive device Z3Ø.432	dressings (nonsurgical) Z48.00
fitting (of)	neuropacemaker (brain) (peripheral nerve) (spinal	surgical Z48.Ø1
artificial	cord) Z46.2	sutures Z48.02
arm — see Admission, adjustment, artificial, arm eye Z44.2 ✓	implanted Z45.42 staples Z48.02	circulatory system Z48.812 delayed (planned) wound closure Z48.1
leg — see Admission, adjustment, artificial, leg	surgical dressing Z48.01	digestive system Z48.815
brain neuropacemaker Z46.2	sutures Z48.Ø2	explantation of joint prosthesis (staged procedure)
implanted Z45.42	ureteral stent Z46.6	hip Z47.32
breast prosthesis (external) Z44.3	respirator [ventilator] use during power failure Z99.12 restoration of organ continuity (poststerilization) Z31.0	knee Z47.33 shoulder Z47.31
colostomy belt Z46.89 contact lenses Z46.0	aftercare Z31.42	genitourinary system Z48.816
cystostomy device Z46.6	sensitivity test — see also Test, skin	joint replacement Z47.1
dental prosthesis Z46.3	allergy NEC ZØ1.82	neoplasm Z48.3
dentures Z46.3	Mantoux Z11.1	nervous system Z48.811
device NEC abdominal Z46.89	tuboplasty following previous sterilization Z31.Ø aftercare Z31.42	oral cavity Z48.814 organ transplant
nervous system Z46.2	vasoplasty following previous sterilization Z31.0	bone marrow Z48.290
implanted — see Admission, adjustment,	aftercare Z31.42	heart Z48.21
device, implanted, nervous system	vision examination ZØ1.ØØ	heart-lung Z48.280
orthodontic Z46.4	with abnormal findings ZØ1.Ø1	kidney Z48.22 liver Z48.23
prosthetic Z44.9 breast Z44.3 ▼	following failed vision screening ZØ1.020 with abnormal findings ZØ1.021	lung Z48.24
dental Z46.3	infant or child (over 28 days old) ZØØ.129	multiple organs NEC Z48.288
eye Z44.2 <b>☑</b>	with abnormal findings ZØØ.121	specified NEC Z48.298
substitution	waiting period for admission to other facility Z75.1	orthopedic NEC Z47.89
auditory Z46.2	Adnexitis (suppurative) — see Salpingo-oophoritis Adolescent X-linked adrenoleukodystrophy E71.521	planned wound closure Z48.1 removal of internal fixation device Z47.2
implanted — see Admission, adjustment,	Addrescent X-linked adrenoled Rodystrophy E71.521  Adrenal (gland) — see condition	respiratory system Z48.813
device, implanted, hearing device nervous system Z46.2	Adrenalism, tuberculous A18.7	scoliosis Z47.82
implanted — see Admission, adjustment,	Adrenalitis, adrenitis E27.8	sense organs Z48.810
device, implanted, nervous system	autoimmune E27.1	skin and subcutaneous tissue Z48.817
visual Z46.2	meningococcal, hemorrhagic A39.1	specified body system circulatory Z48.812
implanted Z45.31 hearing aid Z46.1	Adrenarche, premature E27.Ø Adrenocortical syndrome — see Cushing's, syndrome	digestive Z48.815
ileostomy device Z46.89	Adrenogenital syndrome E25.9	genitourinary Z48.816
intestinal appliance or device NEC Z46.89	acquired E25.8	nervous Z48.811
neuropacemaker (brain) (peripheral nerve) (spinal	congenital E25.0	oral cavity Z48.814 respiratory Z48.813
cord) Z46.2	salt loss E25.0	sense organs Z48.810
implanted Z45.42 orthodontic device Z46.4	Adrenogenitalism, congenital E25.Ø Adrenoleukodystrophy E71.529	skin and subcutaneous tissue Z48.817
orthopedic device (brace) (cast) (shoes) Z46.89	neonatal E71.511	teeth Z48.814
prosthesis Z44.9	X-linked E71.529	specified NEC Z48.89
arm — see Admission, adjustment, artificial, arm	Addison only phenotype E71.528	spinal Z47.89 teeth Z48.814
breast Z44.3 ☑	Addison-Schilder E71.528 adolescent E71.521	fracture — code to fracture with seventh character D
dental Z46.3 eye Z44.2 ✓	adrenomyeloneuropathy E71.522	involving
leg — see Admission, adjustment, artificial, leg	childhood cerebral E71.520	removal of
specified type NEC Z44.8	other specified E71.528	drains Z48.03 dressings (nonsurgical) Z48.00
spectacles Z46.0	Adrenomyeloneuropathy E71.522	staples Z48.02
follow-up examination ZØ9 intrauterine device management Z3Ø.431	Adventitious bursa — see Bursopathy, specified type NEC	surgical dressings Z48.Ø1
initial prescription Z30.014	Adverse effect — see Table of Drugs and Chemicals,	sutures Z48.02
mental health evaluation Z00.8	categories T36-T5Ø, with 6th character 5	neuropacemaker (brain) (peripheral nerve) (spinal cord)
requested by authority ZØ4.6	Advice — see Counseling	Z46.2 implanted Z45.42
observation — see Observation	Adynamia (episodica) (hereditary) (periodic) G72.3	orthopedic NEC Z47.89
Papanicolaou smear, cervix Z12.4 for suspected malignant neoplasm Z12.4	Aeration lung imperfect, newborn — see Atelectasis Aerobullosis T7∅.3 ☑	postprocedural — see Aftercare, following surgery
plastic and reconstructive surgery following medical	Aerocele — see Embolism, air	After-cataract — see Cataract, secondary
procedure or healed injury NEC Z42.8	Aerodermectasia	Agalactia (primary) 092.3
plastic surgery, cosmetic NEC Z41.1	subcutaneous (traumatic) T79.7   ✓	elective, secondary or therapeutic O92.5 <b>Agammaglobulinemia</b> (acquired (secondary) (nonfamil-
postpartum observation	Aerodontalgia T7Ø.29 🗹	ial) D80.1
immediately after delivery Z39.0 routine follow-up Z39.2	Aeroembolism T7Ø.3 🗹	with
poststerilization (for restoration) Z31.0	Aerogenes capsulatus infection A48.Ø Aero-otitis media T7Ø.Ø ☑	immunoglobulin-bearing B-lymphocytes D8Ø.1
aftercare Z31.42	Aerophagy, aerophagia (psychogenic) F45.8	lymphopenia D81.9
procreative management Z31.9	Aerophobia F40.228	autosomal recessive (Swiss type) D80.0 Bruton's X-linked D80.0
prophylactic (measure) — see also Encounter, prophy-	Aerosinusitis T7Ø.1 ☑	common variable (CVAgamma) D8Ø.1
lactic measures organ removal Z40.00	Aerotitis T70.0 🗖	congenital sex-linked D80.0
breast Z4Ø.Ø1	Affection — see Disease	hereditary D8Ø.Ø
fallopian tube(s) Z40.03	<b>Afibrinogenemia</b> — see also Defect, coagulation D68.8 acquired D65	lymphopenic D81.9 Swiss type (autosomal recessive) D80.0
with ovary(s) Z4Ø.Ø2	congenital D68.2	X-linked (with growth hormone deficiency) (Bruton)
ovary(s) Z4Ø.Ø2 specified organ NEC Z4Ø.Ø9	following ectopic or molar pregnancy 008.1	D8Ø.Ø
testes Z40.09	in abortion — see Abortion, by type, complicated by,	Aganglionosis (bowel) (colon) Q43.1
vaccination Z23	afibrinogenemia	Age (old) — see Senility
psychiatric examination (general) ZØØ.8	puerperal 072.3 <b>African</b>	Agenesis
requested by authority ZØ4.6	sleeping sickness B56.9	adrenal (gland) Q89.1 alimentary tract (complete) (partial) NEC Q45.8
radiation therapy (antineoplastic) Z51.0 reconstructive surgery following medical procedure or	tick fever A68.1	upper Q40.8
healed injury NEC Z42.8	trypanosomiasis B56.9	anus, anal (canal) Q42.3
removal of	gambian B56.0	with fistula Q42.2
cystostomy catheter Z43.5	rhodesian B56.1	aorta Q25.41

# ICD-10-CM Tabular List of Diseases and Injuries

#### Chapter 1. Certain Infectious and Parasitic Diseases (AØØ-B99), UØ7.1

#### **Chapter-specific Guidelines with Coding Examples**

The chapter-specific guidelines from the ICD-10-CM Official Guidelines for Coding and Reporting have been provided below. Along with these guidelines are coding examples, contained in the shaded boxes, that have been developed to help illustrate the coding and/or sequencing guidance found in these guidelines.

#### a. Human immunodeficiency virus (HIV) infections

#### 1) Code only confirmed cases

Code only confirmed cases of HIV infection/illness. This is an exception to the hospital inpatient guideline Section II, H.

In this context, "confirmation" does not require documentation of positive serology or culture for HIV; the provider's diagnostic statement that the patient is HIV positive, or has an HIV-related illness is sufficient.

Patient being seen for hypothyroidism with possible HIV infection

#### EØ3.9 Hypothyroidism, unspecified

*Explanation:* Only the hypothyroidism is coded in this scenario because it has not been confirmed that an HIV infection is present.

#### 2) Selection and sequencing of HIV codes

#### (a) Patient admitted for HIV-related condition

If a patient is admitted for an HIV-related condition, the principal diagnosis should be B20, Human immunodeficiency virus [HIV] disease followed by additional diagnosis codes for all reported HIV-related conditions.

#### HIV with CMV

B2Ø Human immunodeficiency virus [HIV] disease

#### B25.9 Cytomegaloviral disease, unspecified

*Explanation:* Cytomegaloviral infection is an HIV related condition, so the HIV diagnosis code is reported first, followed by the code for the CMV.

#### (b) Patient with HIV disease admitted for unrelated condition

If a patient with HIV disease is admitted for an unrelated condition (such as a traumatic injury), the code for the unrelated condition (e.g., the nature of injury code) should be the principal diagnosis. Other diagnoses would be B2Ø followed by additional diagnosis codes for all reported HIV-related conditions.

Sprain of the internal collateral ligament, right ankle; HIV

S93.491A Sprain of other ligament of right ankle, initial

#### B2Ø Human immunodeficiency virus [HIV] disease

Explanation: The ankle sprain is not related to HIV, so it is the first-listed diagnosis code, and HIV is reported secondarily.

#### (c) Whether the patient is newly diagnosed

Whether the patient is newly diagnosed or has had previous admissions/encounters for HIV conditions is irrelevant to the sequencing decision.

Newly diagnosed multiple cutaneous Kaposi's sarcoma lesions in previously diagnosed HIV disease

B2Ø Human immunodeficiency virus [HIV] disease

#### C46.Ø Kaposi's sarcoma of skin

Explanation: Even though the HIV was diagnosed on a previous encounter, it is still sequenced first when coded with an HIV-related condition. Kaposi's sarcoma is an HIV-related condition.

#### (d) Asymptomatic human immunodeficiency virus

Z21, Asymptomatic human immunodeficiency virus [HIV] infection status, is to be applied when the patient without any documentation of symptoms is listed as being "HIV positive," "known HIV," "HIV test positive," or similar terminology. Do not use this code if the term "AIDS" is used or if the patient is treated for any HIV-related illness or is

described as having any condition(s) resulting from his/her HIV positive status; use B20 in these cases.

Patient is being seen for iron deficiency anemia. Status positive HIV test on Atripla, with no prior symptoms

#### D5Ø.9 Iron deficiency anemia, unspecified

# Z21 Asymptomatic human immunodeficiency virus [HIV] infection status

Explanation: Code Z21 is sequenced second since documentation indicates that the patient has had a positive HIV test but has been asymptomatic. Being on medication for HIV is not an indication that code B2Ø is used instead of Z21. Unless there has been documentation that the patient has had current or prior symptoms or HIV-related complications, code B2Ø is not used. The anemia is not an AIDS-related complication and is sequenced first.

#### (e) Patients with inconclusive HIV serology

Patients with inconclusive HIV serology, but no definitive diagnosis or manifestations of the illness, may be assigned code R75, Inconclusive laboratory evidence of human immunodeficiency virus [HIV].

#### (f) Previously diagnosed HIV-related illness

Patients with any known prior diagnosis of an HIV-related illness should be coded to B20. Once a patient has developed an HIV-related illness, the patient should always be assigned code B20 on every subsequent admission/encounter. Patients previously diagnosed with any HIV illness (B20) should never be assigned to R75 or Z21, Asymptomatic human immunodeficiency virus [HIV] infection status.

#### (g) HIV infection in pregnancy, childbirth and the puerperium

During pregnancy, childbirth or the puerperium, a patient admitted (or presenting for a health care encounter) because of an HIV-related illness should receive a principal diagnosis code of O98.7-, Human immunodeficiency [HIV] disease complicating pregnancy, childbirth and the puerperium, followed by B2Ø and the code(s) for the HIV-related illness(es). Codes from Chapter 15 always take sequencing priority.

Patients with asymptomatic HIV infection status admitted (or presenting for a health care encounter) during pregnancy, childbirth, or the puerperium should receive codes of O98.7- and Z21.

#### (h) Encounters for testing for HIV

If a patient is being seen to determine his/her HIV status, use code Z11.4, Encounter for screening for human immunodeficiency virus [HIV]. Use additional codes for any associated high-risk behavior.

If a patient with signs or symptoms is being seen for HIV testing, code the signs and symptoms. An additional counseling code Z71.7, Human immunodeficiency virus [HIV] counseling, may be used if counseling is provided during the encounter for the test.

When a patient returns to be informed of his/her HIV test results and the test result is negative, use code Z71.7, Human immunodeficiency virus [HIV] counseling.

If the results are positive, see previous guidelines and assign codes as appropriate.

#### b. Infectious agents as the cause of diseases classified to other chapters

Certain infections are classified in chapters other than Chapter 1 and no organism is identified as part of the infection code. In these instances, it is necessary to use an additional code from Chapter 1 to identify the organism. A code from category B95, Streptococcus, Staphylococcus, and Enterococcus as the cause of diseases classified to other chapters, B96, Other bacterial agents as the cause of diseases classified to other chapters, or B97, Viral agents as the cause of diseases classified to other chapters, is to be used as an additional code to identify the organism. An instructional note will be found at the infection code advising that an additional organism code is required.

Acute E. coli cystitis

N3Ø.ØØ Acute cystitis without hematuria

B96.20 Unspecified Escherichia coli [E.coli] as the cause of diseases classified elsewhere

*Explanation:* An instructional note under the category for the cystitis indicates to code also the specific organism.

ICD-10-CM 2022 439

#### Chapter 8. Diseases of the Ear and Mastoid Process (H6Ø-H95) Use an external cause code following the code for the ear condition, NOTE

EXCLUDES 2

if applicable, to identify the cause of the ear condition certain conditions originating in the perinatal period (PØ4-P96)

certain infectious and parasitic diseases (AØØ-B99) complications of pregnancy, childbirth and the puerperium (OØØ-O9A) congenital malformations, deformations and chromosomal

abnormalities (000-099) endocrine, nutritional and metabolic diseases (EØØ-E88) injury, poisoning and certain other consequences of external causes

(SØØ-T88) neoplasms (CØØ-D49)

symptoms, signs and abnormal clinical and laboratory findings, not elsewhere classified (RØØ-R94)

This chapter contains the following blocks:

H6Ø-H62 Diseases of external ear

Diseases of middle ear and mastoid H65-H75 HRØ-HR3

Diseases of inner ear H9Ø-H94 Other disorders of ear

Intraoperative and postprocedural complications and disorders of H95 ear and mastoid process, not elsewhere classified

#### Diseases of external ear (H60-H62)

#### H6Ø Otitis externa

TIP: When the specific infectious agent is identified, a code from Chapter 1 is assigned instead of a code from this category.

#### √5º H6Ø.Ø Abscess of external ear

Boil of external ear

Carbuncle of auricle or external auditory canal

Furuncle of external ear

H60.00 Abscess of external ear, unspecified ear

H6Ø.Ø1 Abscess of right external ear H6Ø.Ø2 Abscess of left external ear

H6Ø.Ø3 Abscess of external ear, bilateral

#### H6Ø.1 Cellulitis of external ear

Cellulitis of auricle

Cellulitis of external auditory canal

H60.10 Cellulitis of external ear, unspecified ear

H6Ø.11 Cellulitis of right external ear

H6Ø.12 Cellulitis of left external ear

H6Ø.13 Cellulitis of external ear, bilateral

#### H60.2 Malignant otitis externa

H6Ø.2Ø Malignant otitis externa, unspecified ear

H6Ø.21 Malignant otitis externa, right ear

H6Ø.22 Malignant otitis externa, left ear

H6Ø.23 Malignant otitis externa, bilateral

bilateral

#### √5º H6Ø.3 Other infective otitis externa

H60.31 Diffuse otitis externa

H60.311 Diffuse otitis externa, right ear Q H6Ø.312 Diffuse otitis externa, left ear Q H6Ø.313 Diffuse otitis externa, bilateral О

Q

Q

Q

H60.319 Diffuse otitis externa, unspecified ear

H60.32 Hemorrhagic otitis externa

H6Ø.321 Hemorrhagic otitis externa, right Q

H6Ø.322 Hemorrhagic otitis externa, left ear Q H6Ø.323 Hemorrhagic otitis externa,

H60.329 Hemorrhagic otitis externa, unspecified ear

H6Ø.33 Swimmer's ear

**DEF:** Commonly occurs when water gets trapped in the ear after swimming.

Q H60.331 Swimmer's ear, right ear Q H60.332 Swimmer's ear, left ear H60.333 Swimmer's ear, bilateral To H6Ø.339 Swimmer's ear, unspecified ear О

H60.39 Other infective otitis externa

H6Ø.391 Other infective otitis externa, right ear

Q H6Ø.392 Other infective otitis externa, left Q

H6Ø.393 Other infective otitis externa, H60.399 Other infective otitis externa, unspecified

#### √5º H6Ø.4 Cholesteatoma of external ear

Keratosis obturans of external ear (canal)

**EXCLUDES 2** cholesteatoma of middle ear (H71.-) recurrent cholesteatoma of postmastoidectomy

cavity (H95.Ø-)

**DEF:** Cholesteatoma: Noncancerous cyst-like mass of cell debris, including cholesterol and epithelial cells resulting from trauma, repeated or improperly healed infections, and congenital enclosure of epidermal cells.

H6Ø.4Ø Cholesteatoma of external ear, unspecified ear

H6Ø.41 Cholesteatoma of right external ear

H60.42 Cholesteatoma of left external ear

H60.43 Cholesteatoma of external ear, bilateral

√5º H6Ø.5 Acute noninfective otitis externa

H6Ø.5Ø Unspecified acute noninfective otitis externa

Acute otitis externa NOS

H60.501 Unspecified acute noninfective otitis externa, right ear H60.502 Unspecified acute noninfective otitis externa, left ear

Unspecified acute noninfective otitis externa, bilateral **Unspecified acute noninfective otitis** 

externa, unspecified ear

√6 H6Ø.51 Acute actinic otitis externa

> H6Ø.511 Acute actinic otitis externa, right ear

H60.512 Acute actinic otitis externa, left ear 0 H6Ø.513 Acute actinic otitis externa, Q bilateral

Q

Q

Q

Q

Q

H60.519 Acute actinic otitis externa, unspecified ear

H60.52 Acute chemical otitis externa

> H6Ø.521 Acute chemical otitis externa, right Q H6Ø.522 Acute chemical otitis externa, left 0

H60.523 Acute chemical otitis externa. bilateral

H60.529 Acute chemical otitis externa, unspecified ear

√6<sup>th</sup> H6Ø.53 Acute contact otitis externa

H6Ø.531 Acute contact otitis externa, right ear

> H6Ø.532 Acute contact otitis externa, left ear Q H6Ø.533 Acute contact otitis externa, Q bilateral

> H60.539 Acute contact otitis externa, unspecified ear

H6Ø.54 Acute eczematoid otitis externa

H6Ø.541 Acute eczematoid otitis externa, right ear H60.542 Acute eczematoid otitis externa, left

ear H6Ø.543 Acute eczematoid otitis externa, Q bilateral

H6Ø.549 Acute eczematoid otitis externa, Q unspecified ear

H6Ø.55 Acute reactive otitis externa

H6Ø.551 Acute reactive otitis externa, right ear

H6Ø.552 Acute reactive otitis externa, left Q ear

H60.553 Acute reactive otitis externa, 0 bilateral H60.559 Acute reactive otitis externa, unspecified

Other noninfective acute otitis externa √6<sup>th</sup> H6Ø.59

Maternity: 9-64

H6Ø.591 Other noninfective acute otitis externa, right ear

H6Ø.592 Other noninfective acute otitis externa, left ear H6Ø.593

Other noninfective acute otitis externa, bilateral Other noninfective acute otitis externa,

unspecified ear

HCC Q

HCC Q

#### J39.3 Upper respiratory tract hypersensitivity reaction, site unspecified

EXCLUDES 1 hypersensitivity reaction of upper respiratory tract, such as:

> extrinsic allergic alveolitis (J67.9) pneumoconiosis (J6Ø-J67.9)

J39.8 Other specified diseases of upper respiratory tract J39.9 Disease of upper respiratory tract, unspecified

#### Chronic lower respiratory diseases (J40-J47)

**EXCLUDES 1** bronchitis due to chemicals, gases, fumes and vapors (J68.0) cystic fibrosis (E84.-)

#### J4Ø Bronchitis, not specified as acute or chronic

**Bronchitis NOS** 

Bronchitis with tracheitis NOS

Catarrhal bronchitis

Tracheobronchitis NOS

Use additional code to identify:

exposure to environmental tobacco smoke (Z77.22)

exposure to tobacco smoke in the perinatal period (P96.81)

history of tobacco dependence (Z87.891)

occupational exposure to environmental tobacco smoke (Z57.31)

tobacco dependence (F17.-) tobacco use (Z72.Ø)

**EXCLUDES 1** acute bronchitis (J2Ø.-)

allergic bronchitis NOS (J45.909-)

asthmatic bronchitis NOS (J45.9-)

bronchitis due to chemicals, gases, fumes and vapors (J68.Ø)

**AHA:** 2020,1Q,34-36

TIP: Assign as a secondary code for a patient with bronchitis of unspecified, acuity due to COVID-19; assign U07.1 as the principal or first-listed code

#### J41 Simple and mucopurulent chronic bronchitis

Use additional code to identify:

exposure to environmental tobacco smoke (Z77.22)

exposure to tobacco smoke in the perinatal period (P96.81)

history of tobacco dependence (Z87.891)

occupational exposure to environmental tobacco smoke (Z57.31) tobacco dependence (F17.-)

tobacco use (Z72.Ø)

**EXCLUDES 1** chronic bronchitis NOS (J42)

chronic obstructive bronchitis (J44.-)

#### J41.0 Simple chronic bronchitis

J41.1 Mucopurulent chronic bronchitis

HCC Q HCC Q J41.8 Mixed simple and mucopurulent chronic bronchitis

#### J42 Unspecified chronic bronchitis

Chronic bronchitis NOS

Chronic tracheitis

Chronic tracheobronchitis

Use additional code to identify:

exposure to environmental tobacco smoke (Z77.22)

exposure to tobacco smoke in the perinatal period (P96.81)

history of tobacco dependence (Z87.891)

occupational exposure to environmental tobacco smoke (Z57.31)

tobacco dependence (F17.-)

tobacco use (Z72.Ø)

**EXCLUDES 1** chronic asthmatic bronchitis (J44.-)

chronic bronchitis with airways obstruction (J44.-) chronic emphysematous bronchitis (J44.-)

chronic obstructive pulmonary disease NOS (J44.9)

simple and mucopurulent chronic bronchitis (J41.-)

#### J43 Emphysema

Use additional code to identify:

exposure to environmental tobacco smoke (Z77.22)

history of tobacco dependence (Z87.891)

occupational exposure to environmental tobacco smoke (Z57.31) tobacco dependence (F17.-)

tobacco use (Z72.Ø)

EXCLUDES 1 compensatory emphysema (J98.3)

emphysema due to inhalation of chemicals, gases, fumes or vapors (J68.4)

emphysema with chronic (obstructive) bronchitis (J44.-)

emphysematous (obstructive) bronchitis (J44.-)

interstitial emphysema (J98.2)

mediastinal emphysema (J98.2)

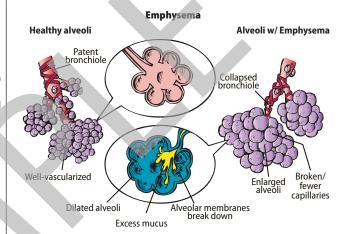
neonatal interstitial emphysema (P25.Ø)

surgical (subcutaneous) emphysema (T81.82)

traumatic subcutaneous emphysema (T79.7)

EXCLUDES 2 ►traumatic subcutaneous emphysema (T79.7) <

**DEF:** Pathological condition in which there is destructive enlargement of the air sacs in the lungs resulting in damage and lack of elasticity to the alveolar walls, commonly seen in long-term smokers.



#### J43.Ø Unilateral pulmonary emphysema [MacLeod's нсс О syndrome] Swyer-James syndrome Unilateral emphysema Unilateral hyperlucent lung Unilateral pulmonary artery functional hypoplasia Unilateral transparency of lung J43.1 Panlobular emphysema нсс О Panacinar emphysema HCC Q

J43.2 Centrilobular emphysema

J43.8 Other emphysema J43.9 Emphysema, unspecified Bullous emphysema (lung)(pulmonary)

Emphysema (lung)(pulmonary) NOS

**Emphysematous bleb** 

Vesicular emphysema (lung)(pulmonary)

AHA: 2019,1Q,34-36; 2017,4Q,97-98

HCC Q

HCC Q

# Chapter 18. Symptoms, Signs and Abnormal Clinical and Laboratory Findings, Not Elsewhere Classified (RØØ-R99)

NOTE

This chapter includes symptoms, signs, abnormal results of clinical or other investigative procedures, and ill-defined conditions regarding which no diagnosis classifiable elsewhere is recorded. Signs and symptoms that point rather definitely to a given diagnosis have been assigned to a category in other chapters of the classification. In general, categories in this chapter include the less well-defined conditions and symptoms that, without the necessary study of the case to establish a final diagnosis, point perhaps equally to two or more diseases or to two or more systems of the body. Practically all categories in the chapter could be designated 'not otherwise specified', 'unknown etiology' or 'transient'. The Alphabetical Index should be consulted to determine which symptoms and signs are to be allocated here and which to other chapters. The residual subcategories, numbered .8, are generally provided for other relevant symptoms that cannot be allocated elsewhere in the classification.

The conditions and signs or symptoms included in categories R00-R94 consist of:

- (a) cases for which no more specific diagnosis can be made even after all the facts bearing on the case have been investigated;
- (b) signs or symptoms existing at the time of initial encounter that proved to be transient and whose causes could not be determined:
- provisional diagnosis in a patient who failed to return for further investigation or care;
- (d) cases referred elsewhere for investigation or treatment before the diagnosis was made;
- (e) cases in which a more precise diagnosis was not available for any other reason;
- (f) certain symptoms, for which supplementary information is provided, that represent important problems in medical care in their own right.

abnormal findings on antenatal screening of mother (O28.-) certain conditions originating in the perinatal period (P04-P96) signs and symptoms classified in the body system chapters

signs and symptoms of breast (N63, N64.5)

**AHA:** 2017,1Q,6,7

This chapter contains the following blocks:

RØØ-RØ9 Symptoms and signs involving the circulatory and respiratory systems
 R1Ø-R19 Symptoms and signs involving the digestive system and abdomen
 R20-R23 Symptoms and signs involving the skin and subcutaneous tissue
 R25-R29 Symptoms and signs involving the nervous and musculoskeletal systems

R3Ø-R39 Symptoms and signs involving the genitourinary system

R4Ø-R46 Symptoms and signs involving cognition, perception, emotional state and behavior

R47-R49 Symptoms and signs involving speech and voice

R5Ø-R69 General symptoms and signs

R7Ø-R79
 R8Ø-R82
 R80-R82
 Abnormal findings on examination of blood, without diagnosis
 R83-R89
 Abnormal findings on examination of urine, without diagnosis
 Abnormal findings on examination of other body fluids, substances and tissues, without diagnosis

R90-R94 Abnormal findings on diagnostic imaging and in function studies, without diagnosis

R97 Abnormal tumor markers

R99 Ill-defined and unknown cause of mortality

#### Symptoms and signs involving the circulatory and respiratory systems (RØØ-RØ9)

#### RØØ Abnormalities of heart beat

**EXCLUDES 1** abnormalities originating in the perinatal period (P29.1-) **EXCLUDES 2** specified arrhythmias (I47-I49)

#### RØØ.Ø Tachycardia, unspecified

Rapid heart beat

Sinoauricular tachycardia NOS Sinus [sinusal] tachycardia NOS

neonatal tachycardia (P29.11)

paroxysmal tachycardia (147.-)

**DEF:** Excessively rapid heart rate of more than 100 beats per minute.

#### RØØ.1 Bradycardia, unspecified

Sinoatrial bradycardia Sinus bradycardia

Slow heart beat

Vagal bradycardia

Use additional code for adverse effect, if applicable, to identify drug (T36-T5Ø with fifth or sixth character 5)

**EXCLUDES 1** neonatal bradycardia (P29.12)

AHA: 2020,2Q,23

**DEF:** Slowed heartbeat, usually defined as a rate fewer than 60 beats per minute. Heart rhythm may be slow as a result of a congenital defect or an acquired problem.

**RØØ.2 Palpitations** 

Awareness of heart beat

RØØ.8 Other abnormalities of heart beat

RØØ.9 Unspecified abnormalities of heart beat

#### RØ1 Cardiac murmurs and other cardiac sounds

**EXCLUDES 1** cardiac murmurs and sounds originating in the perinatal period (P29.8)

#### RØ1.Ø Benign and innocent cardiac murmurs

Functional cardiac murmur

#### RØ1.1 Cardiac murmur, unspecified

Cardiac bruit NOS Heart murmur NOS

Systolic murmur NOS **RØ1.2 Other cardiac sounds** 

Cardiac dullness, increased or decreased Precordial friction

#### RØ3 Abnormal blood-pressure reading, without diagnosis

# RØ3.Ø Elevated blood-pressure reading, without diagnosis of hypertension

NOTE

This category is to be used to record an episode of elevated blood pressure in a patient in whom no formal diagnosis of hypertension has been made, or as an isolated incidental finding.

#### RØ3.1 Nonspecific low blood-pressure reading

**EXCLUDES 1** hypotension (195.-)

maternal hypotension syndrome (O26.5-) neurogenic orthostatic hypotension (G9Ø.3)

#### RØ4 Hemorrhage from respiratory passages

**RØ4.Ø** Epistaxis

Hemorrhage from nose Nosebleed

#### **RØ4.1 Hemorrhage from throat**

EXCLUDES 2 hemoptysis (RØ4.2)

**RØ4.2 Hemoptysis** 

Blood-stained sputum Cough with hemorrhage AHA: 2013,4Q,118

#### RØ4.8 Hemorrhage from other sites in respiratory passages

# RØ4.81 Acute idiopathic pulmonary hemorrhage in infants

AIPH

Acute idiopathic hemorrhage in infants over 28 days old

perinatal pulmonary hemorrhage (P26.-) von Willebrand's disease (D68.0)

RØ4.89 Hemorrhage from other sites in respiratory passages

Pulmonary hemorrhage NOS

RØ4.9 Hemorrhage from respiratory passages, unspecified

**RØ5 Cough** 

**EXCLUDES 1** cough with hemorrhage (RØ4.2) smoker's cough (J41.0)

AHA: 2016,2Q,33



Ф Ф

Z62.6 Inappropriate (excessive) parental pressure Z62.8 Other specified problems related to upbringing

Z62.81 Personal history of abuse in childhood Z62.81Ø Personal history of physical and sexual abuse in childhood

**EXCLUDES 1** current child physical abuse (T74.12, T76.12) current child sexual abuse (T74.22, T76.22)

Z62.811 Personal history of psychological abuse in childhood

> **EXCLUDES 1** current child psychological abuse (T74.32, T76.32)

Z62.812 Personal history of neglect in childhood **EXCLUDES 1** current child neglect (T74.02, T76.Ø2)

Z62.813 Personal history of forced labor or sexual exploitation in childhood AHA: 2018,4Q,32,35

Z62.819 Personal history of unspecified abuse in childhood

current child abuse NOS EXCLUDES 1 (T74.92, T76.92)

**76 Z62.82** Parent-child conflict

Z62.820 Parent-biological child conflict Parent-child problem NOS

Z62.821 Parent-adopted child conflict Z62.822 Parent-foster child conflict

Z62.89 Other specified problems related to upbringing

Z62.89Ø Parent-child estrangement NEC Z62.891 Sibling rivalry

Z62.898 Other specified problems related to upbringing

Z62.9 Problem related to upbringing, unspecified

#### Z63 Other problems related to primary support group, including family circumstances

EXCLUDES 2 maltreatment syndrome (T74.-, T76) parent-child problems (Z62.-) problems related to negative life events in childhood (Z62.-) problems related to upbringing (Z62.-)

#### Z63.Ø Problems in relationship with spouse or partner

Relationship distress with spouse or intimate partner

**EXCLUDES 1** counseling for spousal or partner abuse problems (Z69.1)

counseling related to sexual attitude, behavior, and orientation (Z7Ø.-)

Z63.1 Problems in relationship with in-laws

Z63.3 Absence of family member

**EXCLUDES 1** absence of family member due to disappearance and death (Z63.4)

> absence of family member due to separation and divorce (Z63.5)

#### Z63.31 Absence of family member due to military deployment

Individual or family affected by other family member being on military deployment

**EXCLUDES 1** family disruption due to return of family member from military deployment (Z63.71)

#### Z63.32 Other absence of family member

#### Z63.4 Disappearance and death of family member

Assumed death of family member Bereavement AHA: 2014,1Q,25

Z63.5 Disruption of family by separation and divorce Marital estrangement

Z63.6 Dependent relative needing care at home

Z63.7 Other stressful life events affecting family and household

#### Stress on family due to return of family member from military deployment

Individual or family affected by family member having returned from military deployment (current or past conflict)

Z63.72 Alcoholism and drug addiction in family

#### Z63.79 Other stressful life events affecting family and household

Anxiety (normal) about sick person in family Health problems within family III or disturbed family member Isolated family

#### Z63.8 Other specified problems related to primary support group

Family discord NOS

Family estrangement NOS

High expressed emotional level within family

Inadequate family support NOS

Inadequate or distorted communication within family

Z63.9 Problem related to primary support group, unspecified Relationship disorder NOS

#### Z64 Problems related to certain psychosocial circumstances

Z64.Ø Problems related to unwanted pregnancy

Z64.1 Problems related to multiparity

Z64.4 Discord with counselors

Discord with probation officer Discord with social worker

#### Z65 Problems related to other psychosocial circumstances

Z65.Ø Conviction in civil and criminal proceedings without imprisonment

Imprisonment and other incarceration

Z65.2 Problems related to release from prison

Z65.3 Problems related to other legal circumstances

Child custody or support proceedings Litigation Prosecution

#### Victim of crime and terrorism Victim of torture

Exposure to disaster, war and other hostilities

**EXCLUDES 1** target of perceived discrimination or persecution (Z60.5)

#### Z65.8 Other specified problems related to psychosocial circumstances

Religious or spiritual problem

Z65.9 Problem related to unspecified psychosocial circumstances

#### Do not resuscitate status (Z66)

#### Z66 Do not resuscitate

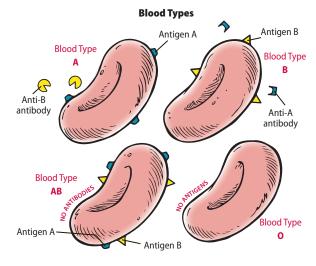
**DNR** status

**DEF:** Medical order written by a physician that instructs others not to perform cardiopulmonary resuscitation (CPR), intubation, or advanced life support (ACLS). It prevents unnecessary invasive treatment to prolong life should breathing stop or cardiac arrest occur.

#### Blood type (Z67)

#### Z67 Blood type

AHA: 2015,3Q,40



Z67.1 Type A blood

Z67.10 Type A blood, Rh positive

Additional Character Required ICD-10-CM 2022

▼X7<sup>th</sup> Placeholder Alert

Manifestation

**Unspecified Dx** 

▶ ◀ Revised Text

New Code

▲ Revised Code Title

# **Appendix A: Valid 3-character ICD-10-CM Codes**

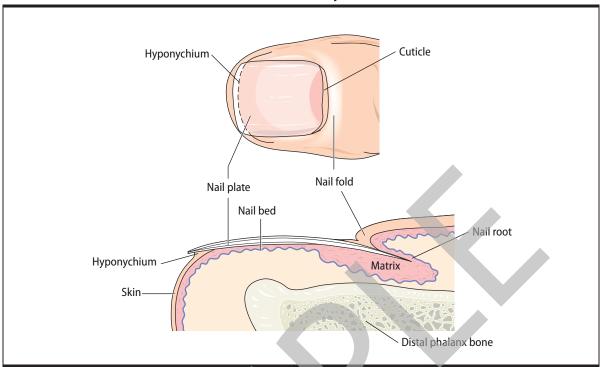
		1	
AØ9	Infectious gastroenteritis and colitis, unspecified	E46	Unspecified protein-calorie malnutrition
A33	Tetanus neonatorum	E52	Niacin deficiency [pellagra]
A34	Obstetrical tetanus	E54	Ascorbic acid deficiency
A35	Other tetanus	E58	Dietary calcium deficiency
A46	Erysipelas	E59	Dietary selenium deficiency
A55	Chlamydial lymphogranuloma (venereum)	E6Ø	Dietary zinc deficiency
A57	Chancroid	E65	Localized adiposity
A58	Granuloma inquinale	E68	Sequelae of hyperalimentation
A64	Unspecified sexually transmitted disease	FØ4	Amnestic disorder due to known physiological condition
A65	Nonvenereal syphilis	FØ5	Delirium due to known physiological condition
A7Ø	Chlamydia psittaci infections	FØ9	Unspecified mental disorder due to known physiological condition
A78	Q fever	F21	Schizotypal disorder
A86	Unspecified viral encephalitis	F22	Delusional disorders
A89	Unspecified viral infection of central nervous system	F23	Brief psychotic disorder
A9Ø	Dengue fever [classical dengue]	F24	Shared psychotic disorder
A91	Dengue hemorrhagic fever	F28	Other psychotic disorder not due to a substance or known
A94	Unspecified arthropod-borne viral fever	. 20	physiological condition
A99	Unspecified viral hemorrhagic fever	F29	Unspecified psychosis not due to a substance or known physiological
BØ3	Smallpox		condition
BØ4	Monkeypox	F39	Unspecified mood [affective] disorder
BØ9	Unspecified viral infection characterized by skin and mucous	F54	Psychological and behavioral factors associated with disorders or
527	membrane lesions		diseases classified elsewhere
B2Ø	Human immunodeficiency virus [HIV] disease	F59	Unspecified behavioral syndromes associated with physiological
B49	Unspecified mycosis	F	disturbances and physical factors
B54	Unspecified malaria	F66	Other sexual disorders
B59	Pneumocystosis	F69	Unspecified disorder of adult personality and behavior
B64	Unspecified protozoal disease	F7Ø	Mild intellectual disabilities
B72	Dracunculiasis	F71	Moderate intellectual disabilities
B75	Trichinellosis	F72	Severe intellectual disabilities
B79	Trichuriasis	F73	Profound intellectual disabilities
B8Ø	Enterobiasis	F78	Other intellectual disabilities
B86	Scabies	F79	Unspecified intellectual disabilities
B89	Unspecified parasitic disease	F82	Specific developmental disorder of motor function
B91	Sequelae of poliomyelitis	F88	Other disorders of psychological development
B92	Sequelae of leprosy	F89	Unspecified disorder of psychological development
CØ1	Malignant neoplasm of base of tongue	F99	Mental disorder, not otherwise specified
CØ7	Malignant neoplasm of parotid gland	GØ1	Meningitis in bacterial diseases classified elsewhere
C12	Malignant neoplasm of pyriform sinus	GØ2	Meningitis in other infectious and parasitic diseases classified elsewhere
C19	Malignant neoplasm of rectosigmoid junction	GØ7	
C2Ø	Malignant neoplasm of rectum	GØ7	Intracranial and intraspinal abscess and granuloma in diseases classified elsewhere
C23	Malignant neoplasm of gallbladder	GØ8	Intracranial and intraspinal phlebitis and thrombophlebitis
C33	Malignant neoplasm of trachea	GØ9	Sequelae of inflammatory diseases of central nervous system
C37	Malignant neoplasm of thymus	G1Ø	Huntington's disease
C52	Malignant neoplasm of vagina	G14	Postpolio syndrome
C55	Malignant neoplasm of uterus, part unspecified	G2Ø	Parkinson's disease
C58	Malignant neoplasm of placenta	G26	Extrapyramidal and movement disorders in diseases classified
C61	Malignant neoplasm of prostate	GZO	elsewhere
C73	Malignant neoplasm of thyroid gland	G35	Multiple sclerosis
D34	Benign neoplasm of thyroid gland	G53	Cranial nerve disorders in diseases classified elsewhere
D45	Polycythemia vera	G55	Nerve root and plexus compressions in diseases classified elsewhere
D62	Acute posthemorrhagic anemia	G59	Mononeuropathy in diseases classified elsewhere
D65	Disseminated intravascular coagulation [defibrination syndrome]	G63	Polyneuropathy in diseases classified elsewhere
D66	Hereditary factor VIII deficiency	G64	Other disorders of peripheral nervous system
D67	Hereditary factor IX deficiency	G92	Toxic encephalopathy
D71	Functional disorders of polymorphonuclear neutrophils	G94	Other disorders of brain in diseases classified elsewhere
D71	Other disorders of blood and blood-forming organs in diseases	H22	Disorders of iris and ciliary body in diseases classified elsewhere
ווט	classified elsewhere	H28	Cataract in diseases classified elsewhere
EØ2	Subclinical iodine-deficiency hypothyroidism	H32	Chorioretinal disorders in diseases classified elsewhere
E15	Nondiabetic hypoglycemic coma	H36	Retinal disorders in diseases classified elsewhere
E35	Disorders of endocrine glands in diseases classified elsewhere	H42	Glaucoma in diseases classified elsewhere
E4Ø	Kwashiorkor	100	Rheumatic fever without heart involvement
E41	Nutritional marasmus	110	Essential (primary) hypertension
E42	Marasmic kwashiorkor	132	Pericarditis in diseases classified elsewhere
E43	Unspecified severe protein-calorie malnutrition	138	Endocarditis, valve unspecified
E45	Retarded development following protein-calorie malnutrition	130	2aoca. a.to, raire anspecinea
5			

ICD-10-CM 2022 Appendixes-1

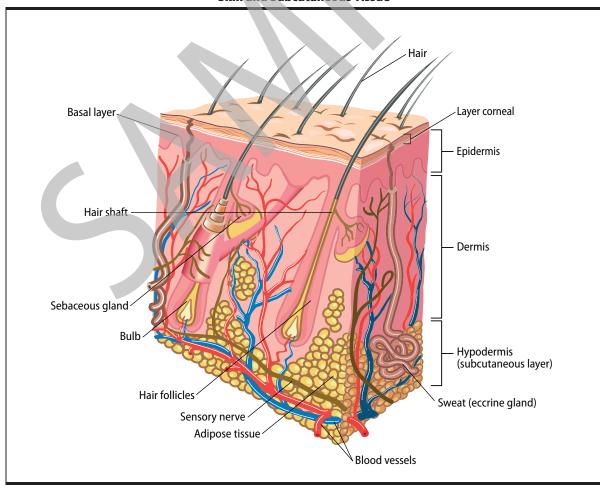
ICD-10-CM 2022 Illustrations

### Chapter 12. Diseases of the Skin and Subcutaneous Tissue (LØØ-L99)

**Nail Anatomy** 



**Skin and Subcutaneous Tissue** 



ICD-10-CM 2022 Illustrations-31